735 E. Carnegie Dr. Suite 100 San Bernardino, CA 92408 909 889 0871 T 909 889 5361 F ramscpa.net

PARTNERS

Terry P. Shea, CPA
Scott W. Manno, CPA, CGMA
Leena Shanbhag, CPA, MST, CGMA
Bradferd A. Welebir, CPA, MBA, CGMA
Jenny W. Liu, CPA, MST
Brenda L. Odle, CPA, MST (Partner Emeritus)

MANAGERS / STAFF

Gardenya Duran, CPA, CGMA
Brianna Schultz, CPA, CGMA
Seong-Hyea Lee, CPA, MBA
Evelyn Morentin-Barcena, CPA
Veronica Hernandez, CPA
Laura Arvizu, CPA
Xinlu Zoe Zhang, CPA, MSA
John Maldonado, CPA, MSA
Thao Le, CPA, MBA
Julia Rodriguez Fuentes, CPA, MSA

MEMBERS

American Institute of Certified Public Accountants

PCPS The AICPA Alliance for CPA Firms

Governmental Audit Ouality Center

Employee Benefit Plan Audit Quality Center

California Society of Certified Public Accountants



March 21, 2022

Mission Springs Water District 66575 Second Street Desert Hot Springs, CA, 92240

Dear Board of Directors:

We have audited the financial statements of Mission Springs Water District (the District) as of and for the year ended June 30, 2021, and have issued our report thereon dated March 21, 2022. Professional standards require that we advise you of the following matters relating to our audit.

Our Responsibility in Relation to the Financial Statement Audit

As communicated in our engagement letter dated April 30, 2021, our responsibility, as described by professional standards, is to form and express opinions about whether the financial statements that have been prepared by management with your oversight are presented fairly, in all material respects, in accordance with accounting principles generally accepted in the United States of America. Our audit of the financial statements does not relieve you or management of your respective responsibilities.

Our responsibility, as prescribed by professional standards, is to plan and perform our audit to obtain reasonable, rather than absolute, assurance about whether the financial statements are free of material misstatement. An audit of financial statements includes consideration of internal control over financial reporting as a basis for designing audit procedures that are appropriate in the circumstances, but not for the purpose of expressing an opinion on the effectiveness of the District's internal control over financial reporting. Accordingly, as part of our audit, we considered the internal control of the District solely for the purpose of determining our audit procedures and not to provide any assurance concerning such internal control.

We are also responsible for communicating significant matters related to the audit that are, in our professional judgment, relevant to your responsibilities in overseeing the financial reporting process. However, we are not required to design procedures for the purpose of identifying other matters to communicate to you.

Planned Scope and Timing of the Audit

We conducted our audit consistent with the planned scope and timing we previously communicated to you.

Compliance with All Ethics Requirements Regarding Independence

The engagement team, others in our firm, as appropriate, our firm, and our network firms have complied with all relevant ethical requirements regarding independence.

Significant Risks Identified

We have identified the possibility of the following significant risks:

Management's override of internal controls over financial reporting: Management override of internal controls is the intervention by management in handling financial information and making decisions contrary to internal control policy.

These significant risks are presumptive in most audits and merit attention by the auditors due to the direct impact over financial reporting and internal control processes. Although identified as significant risks, we noted no matters of management override of controls or deviations from generally accepted accounting principles which caused us to modify our audit procedures or any related matters which are required to be communicated to those charged with governance due to these identified risks.

Qualitative Aspects of the Entity's Significant Accounting Practices

Significant Accounting Policies

Management has the responsibility to select and use appropriate accounting policies. A summary of the significant accounting policies adopted by the District is included in Note 1 to the financial statements. There have been no initial selection of accounting policies and no changes in significant accounting policies or their application during the year ended June 30, 2021. No matters have come to our attention that would require us, under professional standards, to inform you about (1) the methods used to account for significant unusual transactions and (2) the effect of significant accounting policies in controversial or emerging areas for which there is a lack of authoritative guidance or consensus.

Significant Accounting Estimates

Accounting estimates are an integral part of the financial statements prepared by management and are based on management's current judgments. Those judgments are normally based on knowledge and experience about past and current events and assumptions about future events. Certain accounting estimates are particularly sensitive because of their significance to the financial statements and because of the possibility that future events affecting them may differ markedly from management's current judgments.

The most sensitive accounting estimates affecting the financial statements are:

Management's estimate of capital asset depreciation is based on historical estimates of each capitalized item's useful life. We evaluated the key factors and assumptions used to develop the estimated useful lives in determining that it is reasonable in relation to the financial statements taken as a whole.

Management's estimate of the net pension liability is based on actuarial reports provided by independent actuaries. We evaluated the key factors and assumptions used to develop the estimate in determining that it is reasonable in relation to the financial statements taken as a whole.

Board of Directors Mission Springs Water District

Financial Statement Disclosures

Certain financial statement disclosures involve significant judgment and are particularly sensitive because of their significance to financial statement users. The most sensitive disclosures affecting the District's financial statements relate to:

The disclosure of accumulated depreciation in the notes to the financial statements is based on estimated useful lives which could differ from actual useful lives of each capitalized item.

The disclosure of the net pension liability and related pension information in the notes to the financial statements is based on actuarial assumptions which will differ from actual amounts in future periods.

Significant Difficulties Encountered during the Audit

We encountered no significant difficulties in dealing with management relating to the performance of the audit.

Uncorrected and Corrected Misstatements

For purposes of this communication, professional standards require us to accumulate all known and likely misstatements identified during the audit, other than those that we believe are trivial, and communicate them to the appropriate level of management. Further, professional standards require us to also communicate the effect of uncorrected misstatements related to prior periods on the relevant classes of transactions, account balances or disclosures, and the financial statements as a whole and each applicable opinion unit. There were no uncorrected mistatements identified.

Disagreements with Management

For purposes of this letter, professional standards define a disagreement with management as a matter, whether or not resolved to our satisfaction, concerning a financial accounting, reporting, or auditing matter, which could be significant to the District's financial statements or the auditor's report. No such disagreements arose during the course of the audit.

Representations Requested from Management

We have requested certain written representations from management, which are included in the attached letter dated March 21, 2022.

Management's Consultations with Other Accountants

In some cases, management may decide to consult with other accountants about auditing and accounting matters. Management informed us that, and to our knowledge, there were no consultations with other accountants regarding auditing and accounting matters.

Other Significant Matters, Findings, or Issues

In the normal course of our professional association with the District, we generally discuss a variety of matters, including the application of accounting principles and auditing standards, operating and regulatory conditions affecting the entity, and operational plans and strategies that may affect the risks of material misstatement. None of the matters discussed resulted in a condition to our retention as the District's auditors.

This report is intended solely for the information and use of the Board of Directors and management of the District and is not intended to be and should not be used by anyone other than these specified parties.

Rogers, Anderson, Malody e Scott, LLP.

San Bernardino, California

March 21, 2022



March 21, 2022

Rogers, Anderson, Malody & Scott, LLP 735 E. Carnegie Drive, Suite 100 San Bernardino, California 92408

This representation letter is provided in connection with your audit of the basic financial statements of Mission Springs Water District (the District) as of June 30, 2021 and for the year then ended, and the related notes to the financial statements, for the purpose of expressing opinions on whether the basic financial statements present fairly, in all material respects, the financial position, results of operations, and cash flows, where applicable, of the various opinion units of the District in accordance with accounting principles generally accepted for governments in the United States of America (U.S. GAAP).

Certain representations in this letter are described as being limited to matters that are material. Items are considered material, regardless of size, if they involve an omission or misstatement of accounting information such that, in the light of surrounding circumstances, there is a substantial likelihood that, individually or in the aggregate, they would influence the judgment made by a reasonable user based on the financial statements.

We confirm that, to the best of our knowledge and belief, having made such inquiries as we considered necessary for the purpose of appropriately informing ourselves as of March 21, 2022:

Financial Statements

- 1. We have fulfilled our responsibilities, as set out in the terms of the audit engagement letter dated April 30, 2021, for the preparation and fair presentation of the financial statements of the various opinion units referred to above in accordance with U.S. GAAP.
- 2. We acknowledge our responsibility for the design, implementation, and maintenance of internal control relevant to the preparation and fair presentation of financial statements that are free from material misstatement, whether due to fraud or error.
- 3. We acknowledge our responsibility for the design, implementation, and maintenance of internal control to prevent and detect fraud.
- 4. We acknowledge our responsibility for compliance with the laws, regulations, and provisions of contracts and grant agreements.
- 5. We have reviewed, approved, and taken responsibility for the financial statements and related notes.
- 6. We have a process to track the status of audit findings and recommendations.
- 7. We have identified and communicated to you all previous audits, attestation engagements, and other studies related to the audit objectives and whether related recommendations have been implemented.
- 8. Significant assumptions used by us in making accounting estimates, including those measured at fair value, are reasonable.



- 9. All related party relationships and transactions have been appropriately accounted for and disclosed in accordance with the requirements of U.S. GAAP.
- 10. All events subsequent to the date of the financial statements and for which U.S. GAAP requires adjustment or disclosure have been adjusted or disclosed.
- 11. The effects of all known actual or possible litigation and claims have been accounted for and disclosed in accordance with U.S. GAAP.
- 12. All component units, as well as joint ventures with an equity interest, are included and other joint ventures and related organizations are properly disclosed.
- 13. All funds and activities are properly classified.
- 14. All funds that meet the quantitative criteria in GASB Statement No. 34, Basic Financial Statements—and Management's Discussion and Analysis—for State and Local Governments, GASB Statement No. 37, Basic Financial Statements—and Management's Discussion and Analysis—for State and Local Governments: Omnibus as amended, and GASB Statement No. 65, Items Previously Reported as Assets and Liabilities, for presentation as major are identified and presented as such and all other funds that are presented as major are considered important to financial statement users.
- 15. All components of net position, nonspendable fund balance, and restricted, committed, assigned, and unassigned fund balance are properly classified and, if applicable, approved.
- 16. Our policy regarding whether to first apply restricted or unrestricted resources when an expense is incurred for purposes for which both restricted and unrestricted net position/fund balance are available is appropriately disclosed and net position/fund balance is properly recognized under the policy.
- 17. All revenues within the statement of activities have been properly classified as program revenues, general revenues, contributions to term or permanent endowments, or contributions to permanent fund principal.
- 18. All expenses have been properly classified in or allocated to functions and programs in the statement of activities, and allocations, if any, have been made on a reasonable basis.
- 19. All interfund and intra-entity transactions and balances have been properly classified and reported.
- 20. Special items and extraordinary items have been properly classified and reported.
- 21. Deposit and investment risks have been properly and fully disclosed.
- 22. Capital assets, including infrastructure assets, are properly capitalized, reported, and if applicable, depreciated.
- 23. All required supplementary information is measured and presented within the prescribed guidelines.
- 24. With regard to investments and other instruments reported at fair value:
 - a. The underlying assumptions are reasonable and they appropriately reflect management's intent and ability to carry out its stated courses of action.
 - b. The measurement methods and related assumptions used in determining fair value are appropriate in the circumstances and have been consistently applied.

- c. The disclosures related to fair values are complete, adequate, and in accordance with U.S. GAAP
- d. There are no subsequent events that require adjustments to the fair value measurements and disclosures included in the financial statements.
- 25. With respect to the nonattest service provided, we have performed the following:
 - e. Made all management decisions and performed all management functions;
 - f. Assigned a competent individual to oversee the services;
 - g. Evaluated the adequacy of the services performed;
 - h. Evaluated and accepted responsibility for the result of the service performed; and
 - i. Established and maintained internal controls, including monitoring ongoing activities.

Information Provided

- 26. We have provided you with:
 - Access to all information, of which we are aware that is relevant to the preparation and fair presentation of the financial statements of the various opinion units referred to above, such as records, documentation, meeting minutes, and other matters;
 - b. Additional information that you have requested from us for the purpose of the audit;
 - c. Unrestricted access to persons within the District from whom you determined it necessary to obtain audit evidence
- 27. The financial statements and any other information included in the annual report are consistent with one another, and the other information does not contain any material misstatements.
- 28. All transactions have been recorded in the accounting records and are reflected in the financial statements.
- 29. We have disclosed to you the results of our assessment of the risk that the financial statements may be materially misstated as a result of fraud.
- 30. We have provided to you our analysis of the District's ability to continue as a going concern, including significant conditions and events present, and if necessary, our analysis of management's plans, and our ability to achieve those plans.
- 31. We have no knowledge of any fraud or suspected fraud that affects the District and involves:
 - a. Management;
 - b. Employees who have significant roles in internal control; or
 - c. Others where the fraud could have a material effect on the financial statements.
- 32. We have no knowledge of any allegations of fraud, or suspected fraud, affecting the District's financial statements communicated by employees, former employees, vendors, regulators, or others.
- 33. We have disclosed to you all known actual or possible litigation, claims, and assessments whose effects should be considered when preparing the financial statements.
- 34. We have disclosed to you the identity of all the District's related parties and the nature of all the related party relationships and transactions of which we are aware.
- 35. We have disclosed to you all communications from regulatory agencies concerning noncompliance with or deficiencies in accounting, internal control, or financial reporting practices.

- 36. The District has no plans or intentions that may materially affect the carrying value or classification of assets and liabilities.
- 37. We have disclosed to you all guarantees, whether written or oral, under which the District is contingently liable.
- 38. We have disclosed to you all nonexchange financial guarantees, under which we are obligated and have declared liabilities and disclosed properly in accordance with GASB Statement No. 70, *Accounting and Financial Reporting for Nonexchange Financial Guarantees*, for those guarantees where it is more likely than not that the entity will make a payment on any guarantee.
- 39. For nonexchange financial guarantees where we have declared liabilities, the amount of the liability recognized is the discounted present value of the best estimate of the future outflows expected to be incurred as a result of the guarantee. Where there was no best estimate but a range of estimated future outflows has been established, we have recognized the minimum amount within the range.
- 40. We have disclosed to you all significant estimates and material concentrations known to management that are required to be disclosed in accordance with GASB Statement No. 62 (GASB-62), Codification of Accounting and Financial Reporting Guidance Contained in Pre-November 30, 1989 FASB and AICPA Pronouncements. Significant estimates are estimates at the balance sheet date that could change materially within the next year. Concentrations refer to volumes of business, revenues, available sources of supply, or markets or geographic areas for which events could occur that would significantly disrupt normal finances within the next year.
- 41. We have identified and disclosed to you the laws, regulations, and provisions of contracts and grant agreements that could have a direct and material effect on financial statement amounts, including legal and contractual provisions for reporting specific activities in separate funds.

42. There are no:

- a. Violations or possible violations of laws or regulations, or provisions of contracts or grant agreements whose effects should be considered for disclosure in the financial statements or as a basis for recording a loss contingency, including applicable budget laws and regulations.
- b. Unasserted claims or assessments that our lawyer has advised are probable of assertion and must be disclosed in accordance with GASB-62.
- c. Other liabilities or gain or loss contingencies that are required to be accrued or disclosed by GASB-62
- d. Continuing disclosure consent decree agreements or filings with the Securities and Exchange Commission and we have filed updates on a timely basis in accordance with the agreements (Rule 240, 15c2-12).
- 43. The District has satisfactory title to all owned assets, and there are no liens or encumbrances on such assets nor has any asset or future revenue been pledged as collateral, except as disclosed to you.
- 44. We have complied with all aspects of grant agreements and other contractual agreements that would have a material effect on the financial statements in the event of noncompliance.

Use of a Specialist

We agree with the findings of specialists in evaluating the net pension liability and have adequately considered the qualifications of the specialist in determining the amounts and disclosures used in the financial statements and underlying accounting records. We did not give or cause any instructions to be given to specialists with respect to the values or amounts derived in an attempt to bias their work, and we are not otherwise aware of any matters that have had an impact on the independence or objectivity of the specialists.

Pension

An actuary has been used to measure pension liabilities and costs. We believe that the actuarial assumptions and methods used to measure the pension liability and costs for financial accounting purposes are appropriate in the circumstances.

There have been no changes or updates to legal information disclosed to you by our attorneys since the date of such legal responses and now.

Signature

Arturo Ceja Ovector of Finance and Accounting
Name and Title

Mission Springs Water District Desert Hot Springs, California

Basic Financial Statements

For the fiscal year ended June 30, 2021

Prepared by: Finance Department







TABLE OF CONTENTS

FINANCIAL SECTION:	PAGE
Independent Auditor's Report	1
Management's Discussion and Analysis	4
Basic Financial Statements:	
Statement of Net Position	
Statement of Revenues, Expenses, and Changes in Net Position	
Statement of Cash Flows	
Notes to Financial Statements	15
Required Supplementary Information:	
Schedule of the District's Proportionate Share of the Net Pension Liability	
and Related Ratios as of the Measurement Date	
Schedule of Pension Plan Contributions	42
SUPPLEMENTARY INFORMATION (UNAUDITED):	
Statement of Operating Expenses by Natural Classification	43
Note Payable - Assessment District #4 Special Assessment Bonds, Series R-1	44
Note Payable - Assessment District #7 Special Assessment Bonds	
Note Payable - Certificates of Participation – United States Department of Agriculture	
Note Payable - Installment Sale Agreement – Assessment District #12, Phase I and	
Refinance	
Note Payable - Installment Sale Agreement - Mission Creek - 80 Acres	
Note Payable - State Revolving Fund – Assessment District #12, Phase IV	
Note Payable - Installment Sale Agreement - Assessment District #12, Phase V	
Note Payable - Installment Sale Agreement – Assessment District #12. Phase VI	







735 E. Carnegie Dr. Suite 100 San Bernardino, CA 92408 909 889 0871 T 909 889 5361 F ramscpa.net

PARTNERS

Terry P. Shea, CPA
Scott W. Manno, CPA, CGMA
Leena Shanbhag, CPA, MST, CGMA
Bradferd A. Welebir, CPA, MBA, CGMA
Jenny W. Liu, CPA, MST
Brenda L. Odle, CPA, MST (Partner Emeritus)

MANAGERS / STAFF

Gardenya Duran, CPA, CGMA
Brianna Schultz, CPA, CGMA
Seong-Hyea Lee, CPA, MBA
Evelyn Morentin-Barcena, CPA
Veronica Hernandez, CPA
Laura Arvizu, CPA
Xinlu Zoe Zhang, CPA, MSA
John Maldonado, CPA, MSA
Thao Le, CPA, MBA
Julia Rodriguez Fuentes, CPA, MSA

MEMBERS

American Institute of Certified Public Accountants

PCPS The AICPA Alliance for CPA Firms

Governmental Audit
Quality Center

Employee Benefit Plan Audit Quality Center

California Society of Certified Public Accountants



Independent Auditor's Report

Members of the Board of Directors Mission Springs Water District Desert Hot Springs, California

Report on the Audit of the Financial Statements

Opinion

We have audited the accompanying financial statements of the Mission Springs Water District (District) as of and for the year ended June 30, 2021, and the related notes to the financial statements, which collectively comprise the District's basic financial statements as listed in the table of contents.

In our opinion, the accompanying financial statements present fairly, in all material respects, the financial position of the District, as of June 30, 2021, and the changes in financial position and cash flows thereof for the year then ended in accordance with accounting principles generally accepted in the United States of America, as well as accounting systems prescribed by the California State Controller's office and state regulations governing special districts.

Basis for Opinion

We conducted our audit in accordance with auditing standards generally accepted in the United States of America (GAAS), the standards applicable to financial audits contained in *Government Auditing Standards*, issued by the Comptroller General of the United States, and the State Controller's *Minimum Audit Requirements for California Special Districts*. Our responsibilities under those standards are further described in the Auditor's Responsibilities for the Audit of the Financial Statements section of our report. We are required to be independent of the District and to meet our other ethical responsibilities, in accordance with the relevant ethical requirements relating to our audit. We believe that the audit evidence we have obtained is sufficient and appropriate to provide a basis for our audit opinion.

Responsibility of Management for the Financial Statements

The District's management is responsible for the preparation and fair presentation of the financial statements in accordance with accounting principles generally accepted in the United States of America, and for the design, implementation, and maintenance of internal control relevant to the preparation and fair presentation of financial statements that are free from material misstatement, whether due to fraud or error.

In preparing the financial statements, management is required to evaluate whether there are conditions or events, considered in the aggregate, that raise substantial doubt about the District's ability to continue as a going concern for twelve months beyond the financial statement date, including any currently known information that may raise substantial doubt shortly thereafter.

Auditor's Responsibilities for the Audit of the Financial Statements

Our objectives are to obtain reasonable assurance about whether the financial statements as a whole are free from material misstatement, whether due to fraud or error, and to issue an auditor's report that includes our opinions. Reasonable assurance is a high level of assurance but is not absolute assurance and therefore is not a guarantee that an audit conducted in accordance with GAAS will always detect a material misstatement when it exists. The risk of not detecting a material misstatement resulting from fraud is higher than for one resulting from error, as fraud may involve collusion, forgery, intentional omissions, misrepresentations, or the override of internal control. Misstatements are considered material if there is a substantial likelihood that, individually or in the aggregate, they would influence the judgment made by a reasonable user based on the financial statements.

In performing an audit in accordance with GAAS, we:

- Exercise professional judgment and maintain professional skepticism throughout the audit.
- Identify and assess the risks of material misstatement of the financial statements, whether due to fraud or error, and design and perform audit procedures responsive to those risks. Such procedures include examining, on a test basis, evidence regarding the amounts and disclosures in the financial statements.
- Obtain an understanding of internal control relevant to the audit in order to design audit
 procedures that are appropriate in the circumstances, but not for the purpose of
 expressing an opinion on the effectiveness of the District's internal control. Accordingly,
 no such opinion is expressed.
- Evaluate the appropriateness of accounting policies used and the reasonableness of significant accounting estimates made by management, as well as evaluate the overall presentation of the financial statements.
- Conclude whether, in our judgment, there are conditions or events, considered in the aggregate, that raise substantial doubt about the District's ability to continue as a going concern for a reasonable period of time.

We are required to communicate with those charged with governance regarding, among other matters, the planned scope and timing of the audit, significant audit findings, and certain internal control–related matters that we identified during the audit.

Required Supplementary Information

Accounting principles generally accepted in the United States of America require that the management's discussion and analysis and the schedules listed in the table of contents be presented to supplement the basic financial statements. Such information is the responsibility of management and, although not a part of the basic financial statements, is required by the Governmental Accounting Standards Board who considers it to be an essential part of financial reporting for placing the basic financial statements in an appropriate operational, economic, or historical context. We have applied certain limited procedures to the required supplementary information in accordance with auditing standards generally accepted in the United States of America, which consisted of inquiries of management about the methods of preparing the information and comparing the information for consistency with management's responses to our inquiries, the basic financial statements, and other knowledge we obtained during our audit of the basic financial statements. We do not express an opinion or provide any assurance on the information because the limited procedures do not provide us with sufficient evidence to express an opinion or provide any assurance.

Other Information

Our audit was conducted for the purpose of forming an opinion on the financial statements that collectively comprise the District's basic financial statements. The supplementary information, as listed in the table of contents, is presented for purposes of additional analysis and is not a required part of the basic financial statements.

The supplementary information has not been subjected to the auditing procedures applied in the audit of the basic financial statements, and accordingly, we do not express an opinion or provide any assurance on it.


Other Reporting Required by Government Auditing Standards

Rogers, Anderson, Malody e Scott, LLP.

In accordance with *Government Auditing Standards*, we have also issued our report dated March 21, 2022, on our consideration of the District's internal control over financial reporting and on our tests of its compliance with certain provisions of laws, regulations, contracts, and grant agreements and other matters. The purpose of that report is solely to describe the scope of our testing of internal control over financial reporting and compliance and the results of that testing, and not to provide an opinion on the effectiveness of internal control over financial reporting or on compliance. That report is an integral part of an audit performed in accordance with *Government Auditing Standards* in considering the District's internal control over financial reporting and compliance

San Bernardino, California

March 21, 2022



Management's Discussion and Analysis For the fiscal year ended June 30, 2021

The following Management's Discussion and Analysis (MD&A) provides an overview of the financial performance and activities of the Mission Springs Water District (District) for the fiscal year ended June 30, 2021. We encourage readers to consider the information presented here in conjunction with the basic financial statements and related notes, which follow this section.

Overview of the Basic Financial Statements

The District is a utility enterprise and presents its financial statements using the economic resources measurement focus and the full accrual basis of accounting. The District's basic financial statements include the statement of net position, statement of revenues, expenses, and changes in net position and statement of cash flows. The financial statements also include notes that explain some of the information in the financial statements and provide more detailed data.

The statement of net position presents information on all the District's assets and deferred outflows of resources and liabilities and deferred inflows of resources, with the difference between the two reported as net position. Over time, increases or decreases in net position may serve as a useful indicator of whether the financial position of the District is improving or deteriorating.

The statement of revenues, expenses, and changes in net position presents information showing how the District's net position changed during the most recent fiscal year. All changes in net position are reported as soon as the underlying event giving rise to the change occurs, regardless of the timing of related cash flows. Thus, revenues and expenses are recognized on the accrual basis.

The statement of cash flows is related to the other financial statements by the way it links changes in assets and deferred outflows of resources and liabilities and deferred inflows of resources to the effect on cash and cash equivalents over the course of the fiscal year.

The notes to the financial statements provide useful information regarding the District's significant accounting policies, and they explain significant account balances and activities, certain material risks, obligations, commitments, contingencies and subsequent events, if any.

Financial Highlights

- The assets and deferred outflows of resources of the District exceeded its liabilities and deferred inflows of resources at the close of the most recent fiscal year by \$161,504,448 (net position). Of this amount, \$40,013,656 represents unrestricted net position, which represents net position available for designation by the board.
- The District's total net position increased \$7,525,249 from the prior fiscal year mainly attributable to net operating revenues.

Management's Discussion and Analysis For the fiscal year ended June 30, 2021

Financial Analysis of the District

The statement of net position and the statement of revenues, expenses, and changes in net position provide an indication of the District's financial health. It provides a basis for evaluating the capital structure and assessing the liquidity and financial flexibility of the District.

The following tables summarize the District's financial condition and the changes in its net position for the past two years.

Statements of Net Position

Consolidated Statements of Net Position

	June 30					Change			
		2021		2020		ollars			
	(in t	housands)	(in t	housands)	(in th	ousands)	Percentage		
Assets		,							
Current and other noncurrent assets	\$	52,345	\$	47,653	\$	4,692	10%		
Restricted assets		303		303		· <u>-</u>	0%		
Capital assets, net		129,510		127,840		1,670	1%		
Total assets		182,158		175,796		6,362	4%		
Deferred outflows of resources		1,939		2,494		(555)	-22%		
Liabilities									
Current liabilities		6,904		7,831		(927)	-12%		
Noncurrent liabilities		15,266		15,756		(490)	-3%		
Total liabilities		22,170		23,587		(1,417)	-6%		
Deferred inflows of resources		422		723		(301)	-42%		
Net position									
Net investment in capital assets		121,188		118,850		2,338	2%		
Restricted		303		303		_	0%		
Unrestricted		40,014		34,827		5,187	15%		
Total net position	\$	161,505	\$	153,980	\$	7,525	5%		

As shown above, the District's total assets exceeded liabilities and deferred inflows of resources by \$161.5 million and \$154.0 million as of June 30, 2021 and 2020, respectively, an increase in net position of \$7.5 million between 2021 and 2020.

Management's Discussion and Analysis For the fiscal year ended June 30, 2021

Statements of Revenues, Expenses and Changes in Net Position

The statement of revenues, expenses and changes in net position provide information on the nature and sources of these changes. For the fiscal years ended June 30, 2021 and 2020, the District's net position increased by \$7.5 million and \$6.4 million, respectively, as shown by the table below.

Condensed Statements of Revenues, Expenses and Changes in Net Position

	Year ended June 30					Change			
	2021		2020		D	ollars			
	(in t	housands)	(in t	housands)	(in th	ousands)	Percentage		
Operating revenue									
Sales	\$	9,357	\$	7,559	\$	1,798	24%		
Services		10,465		9,549		916	10%		
Other operating revenue		2,046		1,679		367	22%		
Total operating revenue		21,868		18,787		3,081	16%		
Total operating expenses		17,416		17,002		414	2%		
Operating income		4,452		1,785		2,667	149%		
Property taxes and special assessments		2,528		2,645		(117)	-4%		
Investment earnings, other		145		963		(818)	-85%		
Grants		656		1,352		(696)	-51%		
Net nonoperating revenues		3,329		4,960		(1,631)	-33%		
Interest expense		294		331		(37)	-11%		
Other		35		59		(24)	-41%		
Net nonoperating expenses		329		390		(61)	-16%		
Income before contributions	•	7,452		6,355		1,097	17%		
Capital contributions		73		78		(5)	-6%		
Change in net position		7,525		6,433	\$	1,092	17%		
Net position, beginning of year		153,980		147,547					
Net position, end of year	\$	161,505	\$	153,980					

Operating Revenues

Fiscal year 2020/2021 saw an increase in operating revenue of 16%. This was due to a scheduled rate increase and increased production/sales. While total operating expenses only increased by 2%, a net operating income of \$4.5 million was accomplished.

Nonoperating Revenues/Expenses and Capital Contributions

Net nonoperating revenue decreased 33% over the prior mostly attributable to grants ending in the prior year. This difference is mostly associated to the timing of grant awards.

Capital contributions decreased by 6% from the prior year. This is mostly attributable to the timing of development related projects.

Management's Discussion and Analysis For the fiscal year ended June 30, 2021

Capital Asset Administration

The District's investments in capital assets, net of accumulated depreciation, as of June 30, 2021 and June 30, 2020 were as follows:

		June	e 30	Change			
	(in t	2021 housands)	(in t	2020 housands)	_	ollars ousands)	Percentage
Land and other land rights	\$	1,376	\$	1,376	\$	_	0%
Construction in progress		20,167		16,480		3,687	22%
Building and improvements		4,389		4,281		108	3%
Utility plant		101,700		103,826		(2,126)	-2%
Furniture and equipment		834		871		(37)	-4%
Other assets		1,044		1,006		38	4%
Net capital assets	\$	129,510	\$	127,840	\$	1,670	1%

For more information regarding the District's capital assets, please refer to note 3 of the notes to financial statements.

Categories of Net Position

The District is required to present its net position in three categories: Net investment in capital assets, Restricted, and Unrestricted.

Net Investment in Capital Assets

At June 30, 2021, the amount the District had invested in capital assets, net of related debt was \$121.2 million. This balance was obtained by combining land of \$1.4 million, construction in progress of \$20.1 million with capital assets in service, net of accumulated depreciation of \$108.0 million and minus long-term liabilities of \$8.3 million.

Restricted Net Position – Debt Reserve

The District has restricted net position of \$302.5 thousand, which consists of debt reserve fund required by a project finance agreement with the California State Water Resources Control Board.

Unrestricted Net Position

The District had unrestricted Net Position of \$40.0 million at June 30, 2021. The Board of Directors has designated \$31.8 million of unrestricted net position to capital reserve for the future replacement, and major repairs, of infrastructure of the District. The board has also designated \$150 thousand of unrestricted net position for the purpose of self-insuring the District against any claims made against the District.

Management's Discussion and Analysis For the fiscal year ended June 30, 2021

Long-term Liabilities

		June	e 30	Change				
	2	021		2020		llars		
	(in the	ousands)	(in t	housands)	(in tho	usands)	Percentage	
Special Assessment Bond -								
Assessment District #4	\$	8	\$	12	\$	(4)	-33%	
Special Assessment Bond -	Ψ	Ü	¥		Ψ	(.)	3070	
Assessment District #7		58		70		(12)	-17%	
COP - U.S. Department of				. •		(/	/ 5	
Agriculture - 2001		246		253		(7)	-3%	
Installment sale agreement - City						(.,	• 7.5	
National Bank - 2017		1,475		1,717		(242)	-14%	
Installment sale agreement -		,,,,,		.,		()		
Holman Capital Corporation		228		242		(14)	-6%	
SWRCD - Assessment District #12,						()		
Phase IV		3,388		3,611		(223)	-6%	
Installment sale agreement - City		.,		-,-		(- /		
National Bank - 2013		891		945		(54)	-6%	
Installment sale agreement - BBVA						(-)		
Compass Bank - 2014		2,028		2,139		(111)	-5%	
Total long-term liabilities	\$	8,322	\$	8,989	\$	(667)	-7%	
5		,		,				

For more information regarding the District's long-term liabilities, please refer to note 5 of the notes to financial statements.

Water Rates and Other Charges

On February 16, 2016, the Board of Directors adopted a five-year rate increase that was effective March 1, 2016, and January 1, 2017, 2018, 2019 and 2020. This increase has greatly improved the financial position of the District since its inception. Information related to this rate action as well as other information about the District's rates can be found on the District website.

Conditions Affecting Current Financial Position

Signs of the COVID -19 pandemic first appeared in California in February 2020. Shortly after that, Governor Newsom issued a statewide safer-at-home order for all residents in response to the pandemic. While water utility services are considered essential and exempt from the Governor's order, the District, in an abundance of caution, immediately began transitioning staff to a split teleworking schedule with minimal disruption in essential service delivery. The District has followed and continues to follow the state's guidelines to safeguard the health of customers and employees. While some restrictions were lifted then reinstated, some still in effect through the end of the fiscal year caused the cancellation of planned events and projects that involve face-to-face encounters.

Management's Discussion and Analysis For the fiscal year ended June 30, 2021

Initial studies warned of significant revenue and cost impacts to water utilities across the country in terms of lost sales from non-residential customers, rise in delinquencies due to rising unemployment, as well as higher expenses related to operational actions taken in response to the pandemic. To date however, the District has not seen any significant impacts of the pandemic on its major revenue sources - water sales, standby charge, or taxes. But there has been a notable decrease in water conservation program costs due to cancellation of events and projects impacted by the COVID-19 restrictions in effect.

The District established guidelines to mitigate the revenue shortfall and increase in operating costs by limiting expenses to essential purchases and contracts. The District also implemented a strict office cleaning, disinfecting and monitoring, limiting the entrance of vendors and contractors to District offices and providing customers with the ability to meet by appointment while the lobby remained closed. Our customer's well-being remain our top priority and we continue to offer the best customer service experience despite the limitations placed by the pandemic.

Requests for Information

This financial report is designed to provide the District's funding sources, customers, stakeholders and other interested parties with an overview of the District's financial operations and overall financial condition. Should the reader have questions regarding the information included in this report or wish to request additional financial information, please contact the District's Director of Finance and Accounting at 66575 Second Street, Desert Hot Springs, CA 92240.




Statement of Net Position June 30, 2021

	Water	Sewer	Total		
ASSETS					
Current assets:					
Cash and investments (note 2)	\$ 19,634,216	\$ 19,346,806	\$	38,981,022	
Receivables:					
Accounts	2,965,814	473,020		3,438,834	
Other	1,373,981	49,684		1,423,665	
Taxes	39,829	20,791		60,620	
Assessments	-	777,821		777,821	
Prepaid expenses	34,173	14,935		49,108	
Inventory	326,940	127,327		454,267	
Note receivable, current portion	15,585	-		15,585	
Total current assets	24,390,538	20,810,384		45,200,922	
Restricted assets:					
Cash and investments (note 2)	-	302,510		302,510	
Total restricted assets	-	302,510		302,510	
Noncurrent assets:					
Capital assets, not being depreciated (note 3)	12,581,076	8,962,906		21,543,982	
Capital assets, net of depreciation (note 3)	52,023,656	55,941,941		107,965,597	
Note receivable, net of current portion	46,387	-		46,387	
Assessments receivable, net of current portion	-	7,098,493		7,098,493	
Total noncurrent assets	64,651,119	72,003,340		136,654,459	
Total assets	89,041,657	 93,116,234		182,157,891	
DEFERRED OUTFLOWS OF RESOURCES					
Pension related (note 6)	1,388,000	 550,562		1,938,562	
Total deferred outflows of resources	1,388,000	 550,562		1,938,562	

Statement of Net Position, (Continued) June 30, 2021

Water		Sewer	Total	
\$ 1,301,392	\$	451,719	\$	1,753,111
284,450		190,007		474,457
354,310		-		354,310
66,001		3,078,557		3,144,558
351,813		136,845		488,658
22,879		666,140		689,019
 2,380,845		4,523,268		6,904,113
054.040		100.015		400.050
•				488,658
•				7,632,278
				7,145,304
 5,941,143		9,325,097		15,266,240
8,321,988		13,848,365		22,170,353
 300,047		121,605		421,652
300,047		121,605		421,652
64 131 000		57 057 193		121,188,282
-				302,510
17.676.523				40,013,656
\$ 81,807,622	\$	79,696,826	\$	161,504,448
\$	\$ 1,301,392 284,450 354,310 66,001 351,813 22,879 2,380,845 351,813 450,754 5,138,576 5,941,143 8,321,988 300,047 300,047 64,131,099 - 17,676,523	\$ 1,301,392 \$ 284,450 354,310 66,001 351,813 22,879 2,380,845 351,813 450,754 5,138,576 5,941,143 8,321,988 300,047 300,047 300,047	\$ 1,301,392 \$ 451,719 284,450 190,007 354,310 - 66,001 3,078,557 351,813 136,845 22,879 666,140 2,380,845 4,523,268 351,813 136,845 450,754 7,181,524 5,138,576 2,006,728 5,941,143 9,325,097 8,321,988 13,848,365 300,047 121,605 64,131,099 57,057,183 302,510 17,676,523 22,337,133	\$ 1,301,392 \$ 451,719 \$ 284,450 190,007 354,310 - 66,001 3,078,557 351,813 136,845 22,879 666,140 2,380,845 4,523,268



Statement of Revenues, Expenses, and Changes in Net Position For the Fiscal Year Ended June 30, 2021


	Water		Sewer		 Total
OPERATING REVENUES					
Sales	\$	9,356,599	\$	-	\$ 9,356,599
Services		2,871,616		7,593,694	10,465,310
Standby and availability		218,066		12,302	230,368
Backup facilities and front footage fees		560,063		174,740	734,803
Meter installations		103,647		-	103,647
Other		973,150		4,489	 977,639
Total operating revenues		14,083,141		7,785,225	 21,868,366
OPERATING EXPENSES					
Pumping		2,208,877		-	2,208,877
Transmission and distribution		1,566,907		-	1,566,907
Customer accounts		1,031,299		196,092	1,227,391
Sewage collection		-		310,414	310,414
Sewage treatment		-		1,759,633	1,759,633
Standby wages		92,639		79,552	172,191
Groundwater management		(9,284)		(3,447)	(12,731)
Public affairs		232,332		81,494	313,826
General and administrative		4,279,942		1,563,310	5,843,252
Depreciation		2,274,341		1,751,664	 4,026,005
Total operating expenses		11,677,053		5,738,712	17,415,765
Operating income		2,406,088		2,046,513	 4,452,601
NONOPERATING REVENUES					
Property taxes - general purpose		1,382,925		746,562	2,129,487
Special assessments - debt service		-		398,623	398,623
Investment income, net		63,376		32,346	95,722
Grants		553,508		102,376	655,884
Other		49,277		389	49,666
Total nonoperating revenues		2,049,086		1,280,296	3,329,382
NONOPERATING EXPENSES					
Interest		22,945		271,198	294,143
Other		30,588		4,761	35,349
Total nonoperating expenses	•	53,533		275,959	 329,492
Income before contributions		4,401,641		3,050,850	7,452,491
Capital contributions		72,758			 72,758
Change in net position		4,474,399		3,050,850	7,525,249
Net position, beginning of year		77,333,223		76,645,976	153,979,199
Net position, end of year	\$ 8	31,807,622	\$	79,696,826	\$ 161,504,448

Statement of Cash Flows For the Fiscal Year Ended June 30, 2021

	 Water	Sewer	 Total
CASH FLOWS FROM OPERATING ACTIVITIES Cash received from customers Cash payments to suppliers for goods and services Cash payments for employees for services	\$ 12,880,727 (6,067,582) (3,626,720)	\$ 7,929,558 (2,732,410) (1,425,434)	\$ 20,810,285 (8,799,992) (5,052,154)
Net cash provided by operating activities	 3,186,425	 3,771,714	 6,958,139
CASH FLOWS FROM NON CAPITAL FINANCING ACTIVITIES Cash received from property taxes - general purpose Cash received from grants	1,386,137 553,508	748,185 102,376	2,134,322 655,884
Net cash provided by noncapital financing activities	 1,939,645	 850,561	 2,790,206
CASH FLOWS FROM CAPITAL AND RELATED FINANCING ACTIVITIES			
Cash received from special assessments - debt service Cash received from note receivable Acquisition and construction of capital assets Principal retirement of long-term debt Interest paid on long-term debt	16,569 (4,185,569) (21,871) (22,945)	1,189,392 - (1,437,520) (646,483) (271,198)	1,189,392 16,569 (5,623,089) (668,354) (294,143)
Net cash used for capital and related financing activities	 (4,213,816)	(1,165,809)	(5,379,625)
CASH FLOWS FROM INVESTING ACTIVITIES Interest received on investments	 63,376	32,346	95,722
Net cash provided by investing activities	 63,376	 32,346	95,722
Net change in cash and investments	975,630	3,488,812	4,464,442
Cash and investments, beginning of year	 18,658,586	 16,160,504	 34,819,090
Cash and investments, end of year	\$ 19,634,216	\$ 19,649,316	\$ 39,283,532
RECONCILIATION TO STATEMENT OF NET POSITION Cash and investments Restricted cash and investments	\$ 19,634,216 -	\$ 19,346,806 302,510	\$ 38,981,022 302,510
Total cash and investments	\$ 19,634,216	\$ 19,649,316	\$ 39,283,532

Statement of Cash Flows For the Fiscal Year Ended June 30, 2021, (Continued)

	Water		Sewer	Total	
RECONCILIATION OF OPERATING INCOME TO NET CASH PROVIDED BY OPERATING ACTIVITIES					
Operating income	\$	2,406,088	\$ 2,046,513	\$ 4,452,601	
Adjustments to reconcile operating income					
to net cash provided by operating activities:					
Depreciation and amortization		2,274,341	1,751,664	4,026,005	
Other nonoperating income		49,277	389	49,666	
Other nonoperating expense		(30,588)	(4,761)	(35,349)	
(Increase) decrease in assets and deferred outflows					
of resources:					
Receivables:					
Accounts		(727,154)	12,901	(714,253)	
Other		(530,756)	128,766	(401,990)	
Prepaid expenses		80,355	29,839	110,194	
Inventory		(24,854)	(9,230)	(34,084)	
Deferred outflows of resources		404,993	150,392	555,385	
Increase (decrease) in liabilities and deferred inflows					
of resources:					
Accounts payable		(798,074)	(358,879)	(1,156,953)	
Accrued liabilities		115,756	36,390	152,146	
Compensated absences		70,788	26,288	97,076	
Customer deposits		(18,282)	-	(18,282)	
Advance construction deposits		24,501	2,277	26,778	
Net pension liability		109,700	40,737	150,437	
Deferred inflows of resources		(219,666)	 (81,572)	 (301,238)	
Net cash provided by operating activities	\$	3,186,425	\$ 3,771,714	\$ 6,958,139	



Notes to Financial Statements For the Fiscal Year Ended June 30, 2021

NOTE 1: SUMMARY OF SIGNIFICANT ACCOUNTING POLICIES

Description of the entity

Mission Springs Water District (District), formerly called Desert Hot Springs Water District, was formed in 1953. The District operates under the authority of the California Water Code. Mission Springs Water District is located in the Coachella Valley of Southern California, ten miles north of the City of Palm Springs. The boundaries encompass an area of 135 square miles, within which the District maintains and operates pipelines, 14 water wells, 24 reservoirs, and 2 wastewater treatment plants. The primary service area is the City of Desert Hot Springs.

Blended component unit

The Mission Springs Water District Improvement Corporation (Corporation) was created in April of 1985 by a joint exercise of powers agreement for the purpose of acquiring, constructing, rehabilitating, financing and refinancing, or providing for the sale of leasing of public capital improvements. The Corporation is governed by a board composed of the District's board of directors. The corporation has issued debt which is secured solely from installment payments payable under and installment purchase agreement entered into by the District and the Corporation. All accounts and funds created and established pursuant any instrument or agreement to which the Corporation is a party, and any interest earned and accrued thereon, shall incur to the benefit of the District. Separate financial statements are not prepared for the Corporation. It is reported as a blended component unit.

Fund classifications

Mission Springs Water District is comprised of the following major enterprise funds:

<u>Water Fund</u> – Used to account for activities associated with serving 13,452 water accounts, of which 95% are residential customers.

<u>Sewer Fund</u> – Used to account for activities associated with providing sewage collection, treatment and disposal services to 9,364 customer accounts, of which 97% are residential customers.

Measurement focus, basis of accounting and financial statement presentation

The District operates as a utility enterprise fund and its financial statements have been prepared using the economic measurement focus and the accrual basis of accounting, in conformity with generally accepted accounting principles (GAAP) and the Uniform Systems of Accounts for Utility Districts as prescribed by the Controller of the State of California. Under this basis of accounting and measurement focus, revenues are recognized when they are earned and expenses are recognized when they are incurred, regardless of the timing of related cash flows. Property taxes are recognized as revenues in the year for which they were levied. Grants and similar items are recognized as revenue as soon as all eligibility requirements imposed by the providers have been met. The District has elected to follow all pronouncements of the Governmental Accounting Standard's Board (GASB).

Notes to Financial Statements For the Fiscal Year Ended June 30, 2021

NOTE 1: SUMMARY OF SIGNIFICANT ACCOUNTING POLICIES, (CONTINUED)

Use of estimates

The preparation of financial statements in conformity with accounting principles generally accepted in the United States of America requires management to make estimates and assumptions that affect the reported amounts of assets and liabilities, and changes therein, and disclosure of contingent assets and liabilities. Actual results could differ from those estimates.

Cash and cash equivalents

For purposes of the statement of cash flows, cash and cash equivalents have been defined as deposits and highly liquid investments with an original maturity of 90 days or less at the date of purchase.

Investments

Investments with a maturity of less than one year when purchased, non-negotiable certificates of deposit, and other nonparticipating investments are stated at amortized cost. Investments with a maturity of greater than one year when purchased are stated at fair value. Fair value is the price that would be received to sell an investment in an orderly transaction at a given point in time.

Allowance for doubtful accounts

The District recognizes bad debt expense relating to receivables when it is probable that the accounts will be uncollectible. As of June 30, 2021, all receivables were deemed collectible.

Prepaid expenses

Certain payments to vendors reflect costs or deposits applicable to future accounting periods and are recorded as prepaid expenses in the financial statements.

Inventory

Inventories are valued at cost which approximates market, using the first in/first-out method. The costs of the inventories are recorded as expenses when used (consumption method). Inventory of material and supplies consisted of meters, valves, pipes, repair parts, gasoline, and supplies.

Notes to Financial Statements For the Fiscal Year Ended June 30, 2021

NOTE 1: SUMMARY OF SIGNIFICANT ACCOUNTING POLICIES, (CONTINUED)

Restricted assets

Certain proceeds of debt issues, as well as certain resources set aside for their repayment, are classified as restricted assets on the statement of net position because their use is limited by applicable bond covenants. Unspent developer deposits are classified as restricted assets on the statement of net position.

Assessments receivable

The District has issued long-term debt to finance capital improvement projects and has secured these debts by placing a lien on the assessed properties. The aggregate of the property liens has been recorded as an assessment receivable on the statement of net position. As of June 30, 2021, the assessment receivable for these liens was \$7,876,314 and the balance of special assessments that was delinquent was \$105,710. As of June 30, 2021, all assessment receivables were deemed collectible.

Capital assets and depreciation

Capital assets are recorded at cost. If applicable, donated assets are stated at acquisition value on the date donated. The provision for depreciation is computed using the straight-line method over the estimated service lives of the capital assets. The District uses differing capitalization thresholds for the classes of assets based on materiality. The District's policy is to review for capitalization those expenditures greater than \$10,000 that have a useful life of more than one year. Estimated service lives for District's classes of assets are as follows:

Building and improvements	5 - 40 years
Utility plant	5 - 75 years
Furniture and equipment	5 - 25 years
Other assets	5 - 10 years
Intangible utility plant	5 - 25 years

Deferred outflows/inflows of resources

In addition to assets, the statement of net position will sometimes report a separate section for deferred outflows of resources. This separate financial element, deferred outflows of resources, represents a consumption of net position that applies to future periods and so will not be recognized as an outflow of resources (expense) until then. The District has one item, deferred outflows related to pension, which qualifies for reporting in this category.

In addition to liabilities, the statement of net position will sometimes report a separate section for deferred inflows of resources. This separate financial element, deferred inflows of resources, represents an acquisition of net position that applies to future periods and so will not be recognized as an inflow of resources (revenue) until then. The District has one item, deferred inflows related to pension, which qualifies for reporting in this category.

Notes to Financial Statements For the Fiscal Year Ended June 30, 2021

NOTE 1: SUMMARY OF SIGNIFICANT ACCOUNTING POLICIES, (CONTINUED)

Net position

Net position is categorized as follows:

Net investment in capital assets – This component of net position consists of capital assets, including restricted capital assets, net of accumulated depreciation reduced by the outstanding debt or other borrowings that are attributable to the acquisition, construction, or improvement of those assets. If there are significant unspent related debt proceeds at year-end, the portion of the debt attributable to the unspent proceeds are not included in the calculation of net investment in capital assets. Rather, that portion of the debt is included in the same net position component as the unspent proceeds.

<u>Restricted</u> – This component of net position consists of constraints placed on resources through external constraints imposed by creditors (such as through debt covenants), grantors, contributors, or laws or regulations of other governments or constraints imposed by law through constitutional provisions or enabling legislation.

<u>Unrestricted</u> – This component of net position consists of resources that do not meet the definition of "restricted" or "net investment in capital assets."

Pension

For purposes of measuring the net pension liability, deferred outflows of resources and deferred inflows of resources related to pensions, and pension expense, information about the fiduciary net position of the Plan and additions to/deductions from the Plan's fiduciary net position have been determined on the same basis. For this purpose, benefit payments (including refunds of employee contributions) are recognized when currently due and payable in accordance with the benefit terms. Investments are reported at fair value.

GASB 68 requires that the reported results must pertain to liability and asset information within certain defined timeframes. For this report, the following timeframes are used.

Valuation Date June 30, 2019 Measurement Date June 30, 2020

Measurement Period July 1, 2019 to June 30, 2020

Notes to Financial Statements For the Fiscal Year Ended June 30, 2021

NOTE 1: SUMMARY OF SIGNIFICANT ACCOUNTING POLICIES, (CONTINUED)

Compensated absences

The District's policy is to permit employees to accumulate a limited amount of earned vacation and sick leave. Accumulated vacation time is accrued at year-end to account for the District's obligation to the employees for the amount owed. It is management's belief that the majority of the obligation will be utilized during the course of the next fiscal year. Vacation pay is payable to employees at the time a vacation is taken, cashed out, or upon termination of employment. Normally, an employee cannot accrue more vacation than the total hours accrued in the prior twenty-four-month period each year. Sick leave is payable when an employee is unable to work because of illness of an employee or employee's family member. An employee may not accumulate more than six hundred ninety-six hours of sick leave.

Unearned revenue

Unearned revenue in accrual-based statements arises when resources are received by the District before it has a legal claim to them (i.e. when grant monies are received prior to the incurrence of qualifying expenses).

Operating and nonoperating activities

Proprietary funds distinguish *operating* revenues and expenses from *nonoperating* items. Operating revenues and expenses generally result from providing services and producing and delivering goods in connection with a proprietary fund's principal ongoing operations. The principal operating revenues of the water fund and sewer fund are charges to customers for sales and services. Operating expenses for proprietary funds include the cost of sales and services, administrative expenses, and depreciation on capital assets. All revenues and expenses not meeting these definitions are reported as nonoperating revenues and expenses.

Contributions for capital acquisitions/construction

Contributions for capital acquisitions/construction represent cash and capital asset additions contributed to the District by federal, state, and local granting agencies or by developers.

Property taxes

The County bills and collects property taxes on behalf of the District and numerous assessment districts. The District's current year tax collection is received through periodic apportionments from the County. The County's tax calendar is from July 1 to June 30. Property taxes attach as a lien on the property on January 1. Taxes are levied on July 1 and are payable in two equal installments on November 1 and February 1, and become delinquent after December 10 and April 10, respectively.

Notes to Financial Statements For the Fiscal Year Ended June 30, 2021

NOTE 2: CASH AND INVESTMENTS

Cash and investments are presented in the accompanying financial statements as follows:

Cash and investments Restricted cash and investments	\$ 38,981,022 302.510
Total cash and investments	\$ 39,283,532

Cash and investments as of June 30, 2021 consist of the following:

Petty cash	\$ 1,100
Demand deposits	8,259,106
Investments	 31,023,326
Total cash and investments	\$ 39,283,532

Investment policy

The District's investment policy outlines the guidelines required to be used in effectively managing the District's available cash in accordance with the California Government Code. To address interest rate risk, the District's existing policy limits the maturity of investments to five years. To mitigate credit risks associated with its investments, the District's investment policy limits investments to large institutions and requires diversification to ensure that failure of one issuer will not significantly affect the District's cash flow.

Interest rate risk

Interest rate risk is the risk that changes in interest rates will adversely affect the fair value of an investment. In accordance with the investment policy, the District manages its exposure to declines in fair values by limiting the maximum maturity length of investments to five years.

Maturities of investments at June 30, 2021, were as follows:

	Remaining maturing (in months)							
			12 Months	13 to 36	37	to 60	Mor	e than
Investment type	Total		or Less	Months	М	onths	60 N	1onths
Investment Trust of California (CalTRUST) \$	31,023,326	\$	8,986,925	\$ 22,036,401	\$	-	\$	-
Total \$	31,023,326	\$	8,986,925	\$ 22,036,401	\$	-	\$	-

Notes to Financial Statements For the Fiscal Year Ended June 30, 2021

NOTE 2: CASH AND INVESTMENTS, (CONTINUED)

Concentration of credit risk

A concentration of credit risk is the risk of loss attributable to the magnitude of the District's investment in a single issuer. The District's investment policy contains no limitations on the amount that can be invested in any one issuer beyond that stipulated by the California Government Code. As of June 30, 2021, there were no investments in any one issuer (other than U.S. Treasury securities, agency funds, corporate funds, and external investment pools) that represent 5% or more of total District investments.

Custodial credit risk

Custodial credit risk is the risk that the District will not be able to (a) recover deposits if the depositor financial institution fails, or (b) recover the value of investments or collateral securities that are in the possession of an outside party if the counterparty to the investment or deposit transaction fails.

Deposits

The California Government Code requires California banks and savings and loan associations to secure a local governmental agency's (agency) deposits by pledging government securities as collateral. The market value of pledged securities must equal at least 110% of an agency's deposits. California law also allows financial institutions to secure an agency's deposits by pledging first trust deed mortgage notes having a value of 150% of an agency's total deposits. The agency may waive collateral requirements for deposits, which are fully insured up to \$250,000 by the Federal Deposit Insurance Corporation (FDIC).

Deposits are exposed to custodial credit risk if they are uninsured and are either:

- a. Uncollateralized;
- b. Collateralized with securities held by the pledging financial institution, or by its trust department or agent but not in the depositor-government's name.

At June 30, 2021, District's deposits (bank balances) exceeded the maximum deposit insurance amount by \$8,212,644, which is collateralized as described above.

Notes to Financial Statements For the Fiscal Year Ended June 30, 2021

NOTE 2: CASH AND INVESTMENTS, (CONTINUED)

Custodial credit risk, (Continued)

<u>Investments</u>

The California Government Code authorizes the District to invest in obligations of the United States Treasury, agencies, and instrumentalities, prime commercial paper, bankers' acceptances, repurchase and reverse repurchase agreements, financial futures or financial option contracts, negotiable certificates of deposit, obligations of the State of California, and obligations of local agencies within California.

Investments are exposed to custodial credit risk if they are uninsured, unregistered and held by either:

- a. Counterparty;
- b. The counterparty's trust department or agent but not in the government's name.

Credit risk

Credit risk is the risk that an issuer or other counterparty to an investment will not fulfill its obligations. The District's investment policy limits eligible investments to large institutions. As of June 30, 2021, District had its investments in CalTrust.

Generally, credit risk is the risk that an issuer of an investment will not fulfill its obligation to the holder of the investment. This is measured by the assignment of a rating by a nationally recognized statistical rating organization. The District's investments in CalTrust are not subject to minimum legal ratings and credit risk disclosures.

Notes to Financial Statements For the Fiscal Year Ended June 30, 2021

NOTE 2: CASH AND INVESTMENTS, (CONTINUED)

Fair Value Measurements

Generally accepted accounting principles establish a fair value hierarchy that prioritizes the inputs to valuation techniques used to measure fair value. District categorizes its fair value measurements within the fair value hierarchy established by generally accepted accounting principles. The hierarchy is based on the valuation inputs used to measure the fair value of the asset. Level 1 inputs are quoted prices in active markets for identical assets; Level 2 inputs are significant other observable inputs; while Level 3 inputs are significant unobservable inputs.

- Level 1 inputs are quoted prices for identical assets or liabilities in active markets that the government can access at the measurement date.
- Level 2 inputs include quoted prices for similar assets or liabilities in active markets; quoted prices for identical or similar assets or liabilities in inactive markets; inputs other than quoted prices that are observable for the asset or liability; inputs that are derived principally from or corroborated by observable market data by correlation or other means. If the asset or liability has a specified (contractual) term, the level 2 input must be observable for substantially the full term of the asset or liability.
- Level 3 inputs are unobservable inputs for an asset or liability.

Deposits and withdrawals in governmental investment pools, such as CalTrust, are made on the basis of \$1 and not fair value. Accordingly, the District's investments in CalTrust are not subject to the fair value hierarchy.

Participation in External Investment Pools

The District is a voluntary participant in the Investment Trust of California (CalTrust), which is a Joint Powers Authority governed by a Board of Trustees made up of local treasurers and investment officers. The Board of Trustees sets overall policy for CalTrust and selects and supervises the activities of the Investment Manager and other agents. As of June 30, 2021, the District's investment in CalTrust is \$31,023,326, of which \$2,548,423 was invested in the Liquidity funds pool, \$6,438,502 in the Short-term pool, and \$22,036,401 in the Medium-term pool. Amounts that may be withdrawn from the Money Market Fund are based upon the fund's assets valued using the amortized cost method. Amounts that may be withdrawn from the Short-term and Medium-term pools are based on the net asset value per share and the number of shares held by participants in each pool.

Notes to Financial Statements For the Fiscal Year Ended June 30, 2021

NOTE 3: CAPITAL ASSETS

Changes in capital assets for the year ended June 30, 2021 were as follows:

	Beginning balance	Increases	Decreases	Ending balance
Capital assets,				
not being depreciated				
Land and other land rights	\$ 1,376,497	\$ -	\$ -	\$ 1,376,497
Construction in progress	16,479,944	5,822,017	(2,134,476)	20,167,485
Total capital assets, not				
being depreciated	17,856,441	5,822,017	(2,134,476)	21,543,982
Capital assets, being depreciated:				
Buildings and improvements	5,618,462	263,007	_	5,881,469
Utility plant	169,103,974	1,275,514	_	170,379,488
Furniture and equipment	4,466,702	224,785	_	4,691,487
Other assets	1,554,150	245,000	-	1,799,150
Total capital assets,		-		
being depreciated	180,743,288	2,008,306		182,751,594
Less accumulated depreciation for:				
Buildings and improvements	(1,337,637)	(154,493)	-	(1,492,130)
Utility plant	(65,277,622)	(3,402,257)	-	(68,679,879)
Furniture and equipment	(3,596,001)	(261,498)	-	(3,857,499)
Other assets	(548,732)	(207,757)		(756,489)
Total accumulated depreciation	(70,759,992)	(4,026,005)		(74,785,997)
Total capital assets being				
depreciated, net	109,983,296	(2,017,699)		107,965,597
T. 1. 2. 1. 1. 1.	0.407.000.707	Φ 0.004.040	Φ (0.404.4 7 0)	4.00 500 570
Total capital assets, net	\$ 127,839,737	\$ 3,804,318	\$ (2,134,476)	\$ 129,509,579

Depreciation expense for the year ended June 30, 2021 was as follows:

Water	\$ 2,274,341
Sewer	1,751,664
Total depreciation expense	\$ 4,026,005

NOTE 4: COMPENSATED ABSENCES

Changes in compensated absences for the year ended June 30, 2021 were as follows:

Balance at beginning of year	\$ 880,240
Earned by employees	476,629
Paid to employees	 (379,553)
Balance at end of year	977,316
Less current portion	 488,658
Long-term portion	\$ 488,658

NOTE 5: LONG-TERM DEBT

The following is a summary of changes in long-term debt for the year ended June 30, 2021:

	_	inning lance	Ad	Additions Reductions			Ending Balance			ue Within ne Year
Direct Borrowings:		ianioo		ditionio		<u>oudotiono</u>				110 1 001
Notes payable:										
Special Assessment Bond -										
Assessment District #4	\$	12,000	\$	-	\$	(4,000)	\$	8,000	\$	4,000
Special Assessment Bond -										
Assessment District #7		70,000		-		(12,000)		58,000		13,000
COP - U.S. Department of										
Agriculture - 2001	2	253,401		-		(7,500)		245,901		7,900
Installment sale agreement - City										
National Bank - 2017	1,	716,511		-		(241,963)		1,474,548		249,031
Installment sale agreement -										
Holman Capital Corporation	2	242,103		-		(14,371)		227,732		14,979
SWRCB - Assessment District										
#12, Phase IV	3,6	311,234		-		(223,063)		3,388,171		227,970
Installment sale agreement - City										
National Bank - 2013	(944,976		-		(53,646)		891,330		55,868
Installment sale agreement - BBVA										
Compass Bank - 2014	2,	139,426				(111,811)		2,027,615		116,271
Total long-term liabilities	\$ 8,9	989,651	\$		\$	(668,354)	\$	8,321,297	\$	689,019

Assessment District #4 Special Assessment Bonds, Series R-1 (Direct Borrowing)

On February 15, 1983, the District issued special assessment bonds for \$88,200 for the construction of District improvements. The interest rate on the bonds is 11.375% per annum. Interest on the bonds is payable semi- annually on January 2 and July 2. Principal matures July 2 of each year through 2022.

Notes to Financial Statements For the Fiscal Year Ended June 30, 2021

NOTE 5: LONG-TERM DEBT, (CONTINUED)

Assessment District #7 Special Assessment Bonds (Direct Borrowing)

On February 28, 1985, the District issued special assessment bonds for \$222,200 to aid in financing a sewage collection system for Assessment District #7. The interest rate on the bonds is 7.25% per annum. Interest on the bonds is payable semi- annually on January 2 and July 2. Principal matures July 2 of each year through 2024.

Certificates of Participation – United States Department of Agriculture (Direct Borrowing)

On July 3, 2001, the District entered into a loan agreement with the U.S.D.A. and a Certificate of Participation (COP) was issued for \$348,000 to improve waterlines in Improvement District "E". The interest rate on the COP is 4.50% per annum. Interest on the COP is payable semi-annually on February 1 and August 1. Principal matures February 1 of each year through 2041.

Assessment District #12, Phase I and Phase II – Refinance (Direct Borrowing)

On June 26, 2006, the District entered into an installment sale agreement with La Salle National Bank in the amount of \$2,200,000. The proceeds from this contract were used to purchase Assessment Districts #12 bonds totaling \$1,630,024. The bond proceeds were used for Assessment District #12, phase I costs.

On September 21, 2007, the District entered into an installment sale agreement with La Salle National Bank in the amount of \$1,600,000. The proceeds from this contract were used to purchase Assessment Districts #12 bonds totaling \$1,329,530. The bond proceeds were used for Assessment District #12, phase II costs.

On December 22, 2017, the District entered into a loan agreement with City National Bank in the amount of \$2,395,013. The proceeds from this contract were used to pay off the Phase I and II La Salle National Bank loans in the amount of \$1,309,488 and \$1,019,315, respectively. The interest rate on the loan agreement is 2.90% per annum. Principal and interest on the bonds is payable semi-annually on March 21 and September 21. Principal matures through September 21, 2027.

Notes to Financial Statements For the Fiscal Year Ended June 30, 2021

NOTE 5: LONG-TERM DEBT, (CONTINUED)

Assessment District #12, Phase I and Phase II – Refinance (Direct Borrowing), (Continued)

The outstanding loan agreement with City National Bank contains (a) a provision that if an event of default occurs and continues, the timing of repayment of outstanding amounts become immediately due if the pledged revenues during each fiscal year are less than 115 percent of debt service coverage due in the following fiscal year and (b) a provision that if an event of default occurs and continues, the timing of repayment of outstanding amounts become immediately due if (1) the District is unable to make a payment; (2) the District fails to perform any of the agreements, covenants, or conditions required, and such default shall have continued for a period of thirty (30) days after the District has been given notice in writing of such default; (3) if the District files a petition in bankruptcy, or failure by the District to promptly lift any execution, garnishment or attachment, or adjudication of the District as bankrupt, or assignment by the District for the benefit of creditors, or the approval by a court of competent jurisdiction of a petition applicable to the District in any proceedings instituted under the provisions of the Federal Bankruptcy Code, as amended, or under any similar acts which may hereafter be enacted.

Mission Creek – 80 Acres (Direct Borrowing)

On June 21, 2013, the District entered into an installment sales agreement with Holman Capital Corporation in the amount of \$328,000. The proceeds were used to purchase 80 acres of land for future water system improvements. The interest rate on the installment sales agreement is 4.19% per annum. Interest on the bonds is payable semi- annually on June 7 and December 7. Principal matures on June 7 and December 7 of each year through June 7, 2033.

The outstanding installment sales agreement with Holman Capital Corporation contains (a) a provision that if an event of default occurs and continues, the timing of repayment of outstanding amounts become immediately due if (1) the District is unable to make a payment; (2) the District fails to perform any of the agreements, covenants, or conditions required, and such default shall have continued for a period of thirty (30) days after the District has been given notice in writing of such default; (3) if the District violates any applicable rule, regulation, law, statute or ordinance applicable to the District or the Water System or the Parity Debt that could lead to a breach under the subsections (a) and/or (b) and that are note cured.

Notes to Financial Statements For the Fiscal Year Ended June 30, 2021

NOTE 5: LONG-TERM DEBT, (CONTINUED)

State Water Resources Control Board – State Revolving Fund Assessment District #12, Phase IV (Direct Borrowing)

In August 2012 (and later amended in January 2013), the District entered into a financing agreement with the California State Water Resources Control Board (CSWRCB) for a total amount of \$9,957,921 for the purpose of financing Assessment District #12, Phase 3 costs. This program is a loan from the Clean State Revolving Fund (SRF) of which 50% of the principal amount was forgiven. This was made possible through Federal Environmental Protection Agency funds granted to SRF. The interest rate on the loan is 2.2% with principal and interest payments due annually on January 31 beginning in 2015, final payment is due January 31, 2034.

In the event of a termination, the District has agreed, upon demand, to immediately repay to the State Water Board an amount equal to installment payments due hereunder, including accrued interest, and all penalty assessments due. In the event of termination, interest shall accrue on all amounts due at the highest legal rate of interest from the date that notice of termination is mailed to the District to the date of full repayment by the District.

Assessment District #12, Phase V (Direct Borrowing)

On December 19, 2013, the District entered into an installment sales agreement with City National Bank in the amount of \$1,215,000. The proceeds were used to purchase Assessment District #12 bonds totaling \$1,096,329 for phase V costs. The interest rate on the installment sales agreement is 4.10% per annum. Interest on the bonds is payable semi- annually on March 2 and September 2. Principal matures on March 2 and September 2 of each year through 2029.

The outstanding installment sales agreement with City National Bank contains (a) a provision that if an event of default occurs and continues, the timing of repayment of outstanding amounts become immediately due if (1) the District is unable to make a payment; (2) the District fails to perform any of the agreements, covenants, or conditions required, and such default shall have continued for a period of thirty (30) days after the District has been given notice in writing of such default; (3) If the District files a petition or answer seeking arrangement or reorganization under the federal bankruptcy laws or any other applicable law of the United States of America or any state therein, or the approval by a court of competent jurisdiction of a petition filed with or without the consent of the District seeking arrangement or reorganization under the federal bankruptcy laws or any other applicable law of the United States of America or any state therein, or, under the provisions of any other law for the relief or aid of debtors, any court of competent jurisdiction assumes custody or control of the District or of the whole or any substantial part of its property; (4) if an event of default shall have occurred and be continuing with respect to any Parity Debt or Subordinate Debt which requires or permits the immediate acceleration thereof.

NOTE 5: LONG-TERM DEBT, (CONTINUED)

Assessment District #12, Phase VI (Direct Borrowing)

On November 1, 2014, the District entered into an installment sales agreement with BBVA Compass Bank in the amount of \$2,700,000. The proceeds were used to purchase Assessment District #12 bonds totaling \$2,582,000 for phase VI costs. The interest rate on the installment sales agreement is 3.95% per annum. Interest on the bonds is payable semi- annually on March 2 and September 2. Principal matures on March 2 and September 2 of each year through 2029.

The outstanding installment sales agreement with BBVA Compass Bank contains (a) a provision that if an event of default occurs and continues, the timing of repayment of outstanding amounts become immediately due if (1) the District is unable to make a payment; (2) the District fails to perform any of the agreements, covenants, or conditions required, and such default shall have continued for a period of thirty (30) days after the District has been given notice in writing of such default; (3) If the District files a petition or answer seeking arrangement or reorganization under the federal bankruptcy laws or any other applicable law of the United States of America or any state therein, or the approval by a court of competent jurisdiction of a petition filed with or without the consent of the District seeking arrangement or reorganization under the federal bankruptcy laws or any other applicable law of the United States of America or any state therein, or, under the provisions of any other law for the relief or aid of debtors, any court of competent jurisdiction assumes custody or control of the District or of the whole or any substantial part of its property; (4) if an event of default shall have occurred and be continuing with respect to any Parity Debt or Subordinate Debt which requires or permits the immediate acceleration thereof.

The debt service requirements for the District's notes are as follows:

Year ended				
June 30,	F	Principal	Interest	Total
		_	 _	_
2022	\$	689,019	\$ 255,525	\$ 944,544
2023		710,195	234,639	944,834
2024		728,102	212,556	940,658
2025		750,560	189,960	940,520
2026		756,891	166,605	923,496
2027 - 2031	3	3,405,946	502,442	3,908,388
2032 - 2036	•	1,198,070	82,342	1,280,412
2037 - 2041		82,514	11,520	 94,034
Total	\$ 8	3,321,297	\$ 1,655,589	\$ 9,976,886

Notes to Financial Statements For the Fiscal Year Ended June 30, 2021

NOTE 6: DEFINED BENEFIT PENSION PLAN

A. General information about the pension plan

Plan description

All qualified permanent and probationary employees are eligible to participate in the Public Agency Cost-Sharing Multiple-Employer Defined Benefit Pension Plan (Plan or PERF C) administered by the California Public Employees' Retirement System (CalPERS.) The Plan consists of a miscellaneous pool and a safety pool (also referred to as "risk pools"), which are comprised of individual employer miscellaneous and safety rate plans, respectively. Plan assets may be used to pay benefits for any employer rate plan of the safety and miscellaneous pools. Accordingly, rate plans within the safety or miscellaneous pools are not separate plans under generally accepted accounting principles. Individual employers may sponsor more than one rate plan in the miscellaneous or safety risk pools. The District sponsors two miscellaneous rate plans. Benefit provisions under the Plan are established by State statute and District resolution. CalPERS issues publicly available reports that include a full description of the pension plan regarding benefit provisions, assumptions and membership information that can be found on the CalPERS' website, at www.calpers.ca.gov.

Benefits provided

CalPERS provides service retirement and disability benefits, annual cost of living adjustments and death benefits to plan members, who must be public employees and beneficiaries. Benefits are based on years of credited service, equal to one year of full-time employment. Members with five years of total service are eligible to retire at age 50 with statutorily reduced benefits. All members are eligible for non-duty disability benefits after 5 years of service. The death benefit is one of the following: the Basic Death Benefit, the 1957 Survivor Benefit, or the Optional Settlement 2W Death Benefit. The cost-of-living adjustments for each plan are applied as specified by the Public Employees' Retirement Law.

The Plan operates under the provisions of the California Public Employees' Retirement Law (PERL), the California Public Employees' Pension Reform Act of 2013 (PEPRA), and the regulations, procedures and policies adopted by the CalPERS Board of Administration. The Plan's authority to establish and amend the benefit terms are set by the PERL and PEPRA, and may be amended by the California state legislature and in some cases require approval by the CalPERS Board.

NOTE 6: DEFINED BENEFIT PENSION PLAN, (CONTINUED)

Benefits provided, (Continued)

The Plan's provisions and benefits in effect at June 30, 2021 are summarized as follows:

	Prior to	On or after
Hire date	January 1, 2013	January 1, 2013
Benefit formula	2.7% @ 55	2% @ 62
Benefit vesting schedule	5 years of service	5 years of service
Benefit payments	monthly for life	monthly for life
Retirement age	50 - 67	52 - 62
Monthly benefits, as a % of eligible compensation	2.0% to 2.7%	1.0% to 2.0%
Required employer contribution rates	13.515%	7.732%

Contributions

Section 20814(c) of the California Public Employees' Retirement Law (PERL) requires that the employer contribution rates for all public employers be determined on an annual basis by the actuary and shall be effective on the July 1 following notice of a change in the rate. The total plan contributions are determined through CalPERS' annual actuarial valuation process. For public agency cost-sharing plans covered by either the Miscellaneous or Safety risk pools, the Plan's actuarially determined rate is based on the estimated amount necessary to pay the Plan's allocated share of the risk pool's costs of benefits earned by employees during the year, and any unfunded accrued liability. The employer is required to contribute the difference between the actuarially determined rate and the contribution rate of employees. Employer contribution rates may change if plan contracts are amended. Payments made by the employer to satisfy contribution requirements that are identified by the pension plan terms as plan member contribution requirements are classified as plan member contributions. Employer Contributions to the Plan for the fiscal year ended June 30, 2021 were \$911,046. The actual employer payments of \$1,167,827 made to CalPERS by the District during the measurement period ended June 30, 2020 differed from the District's proportionate share of the employer's contributions of \$851,995 by \$315,832, which is being amortized over the expected average remaining service lifetime in the Public Agency Cost-Sharing Multiple Employer Plan.

B. Net pension liability

The District's net pension liability for the Plan is measured as the total pension liability, less the pension plan's fiduciary net position. The net pension liability is measured as of June 30, 2020, using an annual actuarial valuation as of June 30, 2019 rolled forward to June 30, 2020 using standard update procedures. A summary of principal assumptions and methods used to determine the net pension liability is as follows.

Notes to Financial Statements For the Fiscal Year Ended June 30, 2021

NOTE 6: DEFINED BENEFIT PENSION PLAN, (CONTINUED)

Actuarial methods and assumptions used to determine total pension liability

Valuation Date

Measurement Date

Actuarial Cost Method

Asset Valuation Method:

June 30, 2019

June 30, 2020

Entry Age Normal

Market Value of Assets

Discount Rate 7.15% Inflation 2.50%

Salary Increase Varied by Entry Age and Service

Mortality Rate Table (1) Derived using CalPERS' membership data for all

funds

Post Retirement Benefit Increase Contract COLA up to 2.50% until purchasing

power protection allowance floor on purchasing

power applies, 2.50% thereafter

(1) The mortality table used was developed based on CalPERS' specific data. The probabilities of mortality are based on the 2017 CalPERS Experience Study for the period from 1997 to 2015. Pre-retirement and Post-retirement mortality rates include 15 years of projected mortality improvement using 90% of Scale MP-2016 published by the Society of Actuaries. For more details on this table, please refer to the CalPERS Experience Study and Review of Actuarial Assumptions report from December 2017 that can be found on the CalPERS website.

All other actuarial assumptions used in the June 30, 2019 valuation were based on the results of an actuarial experience study for the period from 1997 to 2015, including updates to salary increase, mortality and retirement rates. The Experience Study report can be obtained at CalPERS' website, at www.calpers.ca.gov.

Long-term expected rate of return

The long-term expected rate of return on pension plan investments was determined using a building-block method in which expected future real rates of return (expected returns, net of pension plan investment expense and inflation) are developed for each major asset class.

NOTE 6: DEFINED BENEFIT PENSION PLAN, (CONTINUED)

Long-term expected rate of return, (Continued)

In determining the long-term expected rate of return, CalPERS took into account both short-term and long-term market return expectations as well as the expected pension fund cash flows. Using historical returns of all the funds' asset classes, expected compound (geometric) returns were calculated over the short-term (first 10 years) and the long-term (11+ years) using a building-block approach. Using the expected nominal returns for both short-term and long-term, the present value of benefits was calculated for each fund. The expected rate of return was set by calculating the rounded single equivalent expected return that arrived at the same present value of benefits for cash flows as the one calculated using both short-term and long-term returns. The expected rate of return was then set equal to the single equivalent rate calculated above and adjusted to account for assumed administrative expenses.

The expected real rates of return by asset class are as follows:

Asset Class ¹	New Strategic Allocation	Real Return Years 1 - 10 ²	Real Return Years 11+ ³
Global Equity	50.0%	4.80%	5.98%
Global Fixed Income	28.0%	1.00%	2.62%
Inflation Sensitive	-	0.77%	1.81%
Private Equity	8.0%	6.30%	7.23%
Real Estate	13.0%	3.75%	4.93%
Liquidity	1.0%	-	(0.92%)
Total	100%		

¹ In the Systems financial statements, fixed income is included in Global Debt Securities; Liquidity is included in Short-term Invesments; Inflation Assets are included in both Global Equity Securities and Global Debt Securities.

Change of assumptions

The Plan adopted a new amortization policy effective with the 2019 actuarial valuation. The new amortization policy shortens the period over which actuarial gains and losses are amortized from 30 years to 20 years with the payments computed as a level dollar amount. In addition, the new policy does not utilize a five-year ramp-up and ramp-down on UAL bases attributable to assumption changes and non-investment gains/losses. The new policy also does not utilize a five-year ramp-down on investment gains/losses. These changes apply only to new UAL bases established on or after June 30, 2019.

² An expected inflation of 2.5% used for this period

³ An expected inflation of 3.0% used for this period

Notes to Financial Statements For the Fiscal Year Ended June 30, 2021

NOTE 6: DEFINED BENEFIT PENSION PLAN, (CONTINUED)

Discount rate

The discount rate used to measure the total pension liability for PERF C was 7.15%. The projection of cash flows used to determine the discount rate assumed that contributions from plan members will be made at the current member contribution rates and that contributions from employers will be made at statutorily required rates, actuarially determined. Based on those assumptions, the Plan's fiduciary net position was projected to be available to make all projected future benefit payments of current plan members. Therefore, the long-term expected rate of return on plan investments was applied to all periods of projected benefit payments to determine the total pension liability.

Pension plan fiduciary net position

Information about the pension plan's assets, deferred outflows of resources, liabilities, deferred inflows of resources, and fiduciary net position are presented in CalPERS' audited financial statements, which are publicly available reports that can be obtained at CalPERS' website, at www.calpers.ca.gov. The plan's fiduciary net position and additions to/deductions from the plan's fiduciary net position have been determined on the same basis used by the pension plan, which is the economic resources measurement focus and the accrual basis of accounting. Benefits and refunds are recognized when due and payable in accordance with the terms of the plan. Investments are reported at fair value.

C. Proportionate share of net pension liability

The following table shows the Plan's proportionate share of the net pension liability over the measurement period.

	Increase (Decrease)						
	Plan Total Pension Liability (a)			an Fiduciary et Position (b)	Plan Net Pension Liability (c) = (a) - (b)		
Balance at: 6/30/2019 (Valuation Date)	\$	24,451,302	\$	17,456,435	\$	6,994,867	
Balance at: 6/30/2020 (Measurement Date)		26,214,266		19,068,962		7,145,304	
Net Changes during 2019-20		1,762,964		1,612,527		150,437	

Valuation Date (VD), Measurement Date (MD)

Notes to Financial Statements
For the Fiscal Year Ended June 30, 2021

NOTE 6: DEFINED BENEFIT PENSION PLAN, (CONTINUED)

C. Proportionate share of net pension liability (Continued)

The District's proportion of the net pension liability was determined by CalPERS using the output from the Actuarial Valuation System and the fiduciary net position, as provided in the CalPERS Public Agency Cost-Sharing Allocation Methodology Report, which is a publicly available report that can be obtained at CalPERS' website, at www.calpers.ca.gov.

The District's proportionate share of the net pension liability for the Miscellaneous Plan as of the June 30, 2019 and 2020 measurement dates was as follows:

Proportionate share - MD June 30, 2019	0.17468%
Proportionate share - MD June 30, 2020	0.16940%
Change - Increase (Decrease)	-0.00528%

Sensitivity of the proportionate share of the Net Pension Liability to changes in the discount rate

The following presents the District's proportionate share of the net pension liability of the Miscellaneous Plan as of the measurement date, calculated using the discount rate of 7.15 percent, as well as what the net pension liability would be if it were calculated using a discount rate that is 1 percentage-point lower (6.15 percent) or 1 percentage-point higher (8.15 percent) than the current rate:

	Discount Rate - 1%		Cu	rrent Discount	Discount Rate + 1%		
		(6.15%)	F	Rate (7.15%)		(8.15%)	
Plan's Net Pension Liability	\$	10,633,783	\$	7,145,304	\$	4,262,883	

Subsequent events

There were no subsequent events that would materially affect the results presented in this disclosure.

Notes to Financial Statements For the Fiscal Year Ended June 30, 2021

NOTE 6: DEFINED BENEFIT PENSION PLAN, (CONTINUED)

C. Proportionate share of net pension liability (Continued)

Amortization of deferred outflows and deferred inflows of resources

Under GASB 68, gains and losses related to changes in total pension liability and fiduciary net position are recognized in pension expense systematically over time.

The first amortized amounts are recognized in pension expense for the year the gain or loss occurs. The remaining amounts are categorized as deferred outflows and deferred inflows of resources related to pensions and are to be recognized in future pension expense.

The amortization period differs depending on the source of the gain or loss:

All other amounts

Straight-line amortization over the average expected remaining services lives (EARSL) of all members that are provided with benefits (active, inactive, and retired) as of the beginning of the measurement period

The expected average remaining service lifetime (EARSL) is calculated by dividing the total future service years by the total number of plan participants (active, inactive, and retired) in the Public Agency Cost-Sharing Multiple-Employer Plan (PERF C).

The EARSL for PERF C for the measurement period ending June 30, 2020 is 3.8 years, which was obtained by dividing the total service years of 548,581 (the sum of remaining service lifetimes of the active employees) by 145,663 (the total number of participants: active, inactive, and retired) in PERF C. Inactive employees and retirees have remaining service lifetimes equal to 0. Total future service is based on the members' probability of decrementing due to an event other than receiving a cash refund.

D. Pension expense and deferred outflows and deferred inflows of resources related to pensions

As of the start of the measurement period (July 1, 2019), the District's net pension liability was \$6,994,867. For the measurement period ending June 30, 2020 (the measurement date), the District incurred a pension expense of \$1,315,630.

NOTE 6: DEFINED BENEFIT PENSION PLAN, (CONTINUED)

D. Pension expense and deferred outflows and deferred inflows of resources related to pensions (Continued)

As of June 30, 2021, the District has deferred outflows and deferred inflows of resources related to pensions as follows:

	 red Outflows Resources	Deferred Inflows o Resources	
Differences Between Expected and			
Actual Experience	\$ 368,219	\$	-
Changes of Assumptions	-		50,963
Difference Between Projected and			
Actual Earnings on Pension Plan			
Investments	212,263		-
Change in Employer's Proportion	-		370,689
Difference in Actual vs Projected Contributions	447,034		-
Pension Contributions Subsequent to			
Measurement Date	911,046		-
Total	\$ 1,938,562	\$	421,652

The amounts above are net of outflows and inflows recognized in the 2019-20 measurement period expense. Contributions subsequent to the measurement date of \$911,046 reported with deferred outflows of resources will be recognized as a reduction of the net pension liability in the upcoming fiscal year. Other amounts reported as deferred outflows and deferred inflows of resources related to pensions will be recognized in future pension expense as follows:

Fiscal Year Ended December 31:	Deferred Outflows/(Inflows) of Resources				
2022	\$	80,256			
2023		244,590			
2024		179,211			
2025		101,807			
2026		-			

E. Payable to the pension plan

At June 30, 2021, the District reported a payable of \$-0- for the outstanding amount of contributions to the pension plan required for the year then ended.

Notes to Financial Statements
For the Fiscal Year Ended June 30, 2021

NOTE 7: NET POSITION CLASSIFICATIONS

Net position in the statement of net position is classified as (1) net investment in capital assets, (2) restricted, or (3) unrestricted. The details of net position as of June 30, 2021 are presented below:

	Water	Sewer	Balance
Net investment in capital assets: Capital assets, net of accumulated			
depreciation Less capital related debt balances	\$ 64,604,732 (473,633)	\$ 64,904,847 (7,847,664)	\$ 129,509,579 (8,321,297)
Total net investment in capital assets	64,131,099	57,057,183	121,188,282
Restricted for:			
Debt reserve		302,510	302,510
Total restricted		302,510	302,510
Unrestricted:			
Designated for:			
Capital reserve	17,568,682 *		31,801,941
Self-insurance	107,841	42,159	150,000
Undesignated		8,061,715	8,061,715
Total unrestricted	17,676,523	22,337,133	40,013,656
Total net position	\$ 81,807,622	\$ 79,696,826	\$ 161,504,448

^{*}Targeted capital reserve designated by the board was \$25,374,401 as of June 30, 2021. However, only \$17,568,682 was available to be designated.

NOTE 8: DEFERRED COMPENSATION AGREEMENT

The District offers its employees a deferred compensation plan (DC Plan) created in accordance with Internal Revenue Code Section 457. The DC Plan, available to all of the District employees, permits them to defer a portion of their salary until future years. The deferred compensation is not available to employees until termination, retirement, death or an unforeseeable emergency.

All amounts of compensation deferred under the DC Plan are held in trust and are not subject to the creditors of the District. Accordingly, the assets and liabilities of the DC Plan are not reflected on these financial statements.

Notes to Financial Statements For the Fiscal Year Ended June 30, 2021

NOTE 9: COMMITMENTS AND CONTINGENCIES

Grant awards

The District has received funds for specific purposes that are subject to review and audit by the grantors. Although such audits could generate expenditure disallowances under terms of the grants or contracts, management believes that any required reimbursements will not be material.

Litigation

Legal claims and lawsuits arise from time to time in the normal course of business, which, in the opinion of management, will have no material effect on the District's financial position.

Refunding agreements

Refunding agreements are amounts due to developers for water and sewer systems donated to the District. Refunds are based on new connections to each system. The District is not liable for amounts not refunded at the expiration of an agreement.

The District has entered into agreements to partially reimburse developers for payments made to construct water and/or sewer lines donated to the District. Reimbursements are made from the front footage charges collected by the District when new connections are made to the lines.

COVID-19 considerations

On March 11, 2020, the World Health Organization declared the novel strain of coronavirus (COVID-19) a global pandemic and recommended containment and mitigation measures worldwide. The COVID-19 outbreak in the United States has caused business disruption through mandated and voluntary closings of businesses and shelter in place orders for all but those deemed essential services. While the business disruption was temporary, there is still considerable uncertainty due to variants, known and unknown. The District continues to provide essential services to its customers. Its operations and revenue sources have not been significantly impacted by the pandemic. No adjustments have been made to these financial statements as a result of this uncertainty.

Notes to Financial Statements For the Fiscal Year Ended June 30, 2021

NOTE 10: RISK MANAGEMENT

The District is exposed to various risks of loss related to torts: theft of, damage to and destruction of assets; errors and omissions; and natural disasters. It is a member of the Association of California Water Agencies Joint Powers Insurance Authority (Insurance Authority). The Insurance Authority is a risk-pooling, self-insurance authority, created under the provisions of California Government Code Sections 6500 et. seq. The purpose of the Insurance Authority is to arrange and administer programs of insurance for the pooling of self-insured losses and to purchase excess insurance coverage.

On June 30, 2021, the District participated in the self-insurance program of the Insurance Authority as follows:

Property Loss – The Insurance Authority has pooled self-insurance up to \$100,000 per occurrence and has purchased excess insurance coverage up to \$500,000,000 (total insurable value of \$7,386,985), with deductibles ranging from \$2,500 to \$100,000.

General, Auto and Public Officials Errors and Omissions Liability – The Insurance Authority has pooled self-insurance up to \$5,000,000 and has purchased excess insurance coverage up to \$55,000,000.


Cyber Liability – The Insurance Authority has pooled self-insurance up to \$3,000,000 per occurrence subject to a \$5,000,000 aggregate limit.

Fidelity: Public Employee Dishonesty, Forgery or Alteration, Computer Fraud & ERISA – The Insurance Authority has pooled self-insurance up to \$1,000,000 per occurrence, with \$1,000 deductible.

Workers' Compensation – The Insurance Authority has pooled self-insurance up to \$2,000,000 each for workers' compensation and employers' liability. The employers' liability is insured up to \$2,000,000, in excess of \$2,000,000 Self-Insured Retention. Workers' compensation is insured up to the statutory limit.

There were no settlements in excess of the insurance coverage in any of the three prior fiscal years.





Schedule of the District's Proportionate Share of the Net Pension Liability and Related Ratios as of the Measurement Date Last 10 Years*

Measurement date	Employer's proportion of the collective net pension liability ¹	pr s	imployer's oportionate hare of the illective net pension liability	Covered payroll	Employer's proportionate share of the collective net pension liability as a percentage of the employer's covered payroll	Pension plan's fiduciary net position as a percentage of the total pension liability
June 30, 2015	0.085197%	\$	5,847,823	\$ 2,604,796	224.50%	69.65%
June 30, 2016	0.076692%		6,636,212	2,583,022	256.92%	67.04%
June 30, 2017	0.072935%		7,233,188	2,828,491	255.73%	67.25%
June 30, 2018	0.070742%		6,816,901	3,130,723	217.74%	70.50%
June 30, 2019	0.068262%		6,994,867	3,321,379	210.60%	71.39%
June 30, 2020	0.065671%		7,145,304	3,803,501	187.86%	72.74%

¹ Proportion of the collective net pension liability represents the plan's proportion of PERF C, which includes both the Miscellaneous and Safety Risk Pools excluding the 1959 Survivors Risk Pool.

^{*} Historical information is required only for measurement periods for which it is applicable. Future years' information will be displayed up to 10 years as information becomes available.

Schedule of Pension Plan Contributions Last 10 Years*

Fiscal year	de	ctuarially termined ntribution	rela ad de	tributions in ation to the ctuarially etermined ntribution	def	tribution iciency xcess)	Cov	ered payroll	Contributions as a Percentage of Covered Payroll
June 30, 2016	\$	810,210	\$	(810,210)	\$	-	\$	2,583,022	31.37%
June 30, 2017		879,168		(879,168)		-		2,828,491	31.08%
June 30, 2018		953,145		(953,145)		-		3,130,723	30.44%
June 30, 2019		1,027,933		(1,027,933)		-		3,321,379	30.95%
June 30, 2020		1,167,827		(1,167,827)		-		3,803,501	30.70%
June 30, 2021		911,046		(911,046)		-		4,042,901	22.53%


Notes to Schedule:

Change in Benefit Terms: None

Changes in Assumptions: For 2020, the Plan adopted a new amortization policy effective with the 2019 actuarial valuation. The new amortization policy shortens the period over which actuarial gains and losses are amortized from 30 years to 20 years with the payments computed as a level dollar amount. In addition, the new policy does not utilize a five-year ramp-up and ramp-down on UAL bases attributable to assumption changes and non-investment gains/losses. The new policy also does not utilize a five-year ramp-down on investment gains/losses. These changes apply only to new UAL bases established on or after June 30, 2019. There were no changes in assumptions in 2019. In 2018, demographic assumptions and inflation rate were changed in accordance to the CalPERS Experience Study and Review of Actuarial Assumptions December 2017. There were no changes in the discount rate in 2019. In 2017, the accounting discount rate was reduced from 7.65 percent to 7.15 percent. In 2016, there were no changes in the discount rate. In 2015, amounts reported reflect an adjustment of the discount rate from 7.5 percent (net of administrative expense) to 7.65 percent (without a reduction for pension plan administrative expense). In 2014, amounts reported were based on the 7.5 percent discount rate.

^{*} Historical information is required only for measurement periods for which it is applicable. Future years' information will be displayed up to 10 years as information becomes available.





Schedule of Operating Expenses by Natural Classification For the Year Ended June 30, 2021

	Water		Sewer		Total
OPERATING EXPENSES					
Salaries and wages	\$	3,137,897	\$ 1,406,926	\$	4,544,823
Employee benefits		2,047,977	867,160		2,915,137
Bank and administrative charges		126,828	47,097		173,925
Materials and supplies		723,347	175,221		898,568
Equipment rental		5,799	2,154		7,953
Outside services		1,203,858	870,197		2,074,055
Ground water replenishment fees		92,912	-		92,912
Utilities		1,039,062	211,258		1,250,320
Directors' fees		19,081	7,085		26,166
Engineering		69,431	-		69,431
Insurance		167,284	62,120		229,404
Penalties		3,274	1,216		4,490
Professional services		604,778	224,582		829,360
Office expense		61,189	22,720		83,909
Repairs and maintenance		15,149	4,828		19,977
Standby reports		11,368	3,396		14,764
Dues and subscriptions		1,547	2,399		3,946
Permits		49,916	72,751		122,667
Training and conferences		31,299	9,385		40,684
Ground water management		(9,284)	(3,447)		(12,731)
Depreciation		2,274,341	 1,751,664		4,026,005
Total operating expenses	\$	11,677,053	\$ 5,738,712	\$	17,415,765

Schedule of Principal and Interest Repayments Note Payable - Assessment District #4 Special Assessment Bonds, Series R-1 (Unaudited)

Date	Interest Rate	erest Due	rincipal ayment	Total Debt ervice	Pi	alance rincipal Inpaid
6/30/21 7/2/21 1/2/22 7/2/22	11.375% 11.375% 11.375%	\$ - 455 228 228	\$ 4,000 - 4,000	\$ 4,455 228 4,228	\$	8,000 4,000 4,000
		\$ 911	\$ 8,000	\$ 8,911	\$	-

Schedule of Principal and Interest Repayments Note Payable - Assessment District #7 Special Assessment Bonds (Unaudited)

Date	Interest Interest Principal Rate Due Payment				•		Total Debt Service		Balance Principal Unpaid	
6/30/21		\$	_	\$	-	\$	-	\$	58,000	
7/2/21	7.250%		2,102		13,000		15,102		45,000	
1/2/22	7.250%		1,631		-		1,631		45,000	
7/2/22	7.250%		1,631		14,000		15,631		31,000	
1/2/23	7.250%		1,123		_		1,123		31,000	
7/2/23	7.250%		1,123		15,000		16,123		16,000	
1/2/24	7.250%		580		_		580		16,000	
7/2/24	7.250%		580		16,000	1	16,580	ī		
		\$	8,770	\$	58,000	\$	66,770	\$		

Schedule of Principal and Interest Repayments Note Payable – Certificates of Participation – United States Department of Agriculture (Unaudited)

Date	Interest Rate	Interest Due	Principal Payment	Total Debt Service	Balance Principal Unpaid
6/30/21		\$ -	\$ -	\$ -	\$ 245,901
8/1/21	4.500%	5,533	-	5,533	245,901
2/1/22	4.500%	5,533	7,900	13,433	238,001
8/1/22	4.500%	5,355	-	5,355	238,001
2/1/23	4.500%	5,355	8,200	13,555	229,801
8/1/23	4.500%	5,171	-	5,171	229,801
2/1/24	4.500%	5,171	8,600	13,771	221,201
8/1/24	4.500%	4,977	-	4,977	221,201
2/1/25	4.500%	4,977	8,900	13,877	212,301
8/1/25	4.500%	4,777	-	4,777	212,301
2/1/26	4.500%	4,777	9,400	14,177	202,901
8/1/26	4.500%	4,565	-	4,565	202,901
2/1/27	4.500%	4,565	9,800	14,365	193,101
8/1/27	4.500%	4,345	-	4,345	193,101
2/1/28	4.500%	4,345	10,200	14,545	182,901
8/1/28	4.500%	4,115	-	4,115	182,901
2/1/29	4.500%	4,115	10,700	14,815	172,201
8/1/29	4.500%	3,875	-	3,875	172,201
2/1/30	4.500%	3,875	11,100	14,975	161,101
8/1/30	4.500%	3,625	-	3,625	161,101
2/1/31	4.500%	3,625	11,600	15,225	149,501
8/1/31	4.500%	3,364	-	3,364	149,501
2/1/32	4.500%	3,364	12,200	15,564	137,301
8/1/32	4.500%	3,089	-	3,089	137,301
2/1/33	4.500%	3,089	12,700	15,789	124,601
8/1/33	4.500%	2,804	-	2,804	124,601
2/1/34	4.500%	2,804	13,300	16,104	111,301
8/1/34	4.500%	2,504	-	2,504	111,301
2/1/35	4.500%	2,504	13,900	16,404	97,401
8/1/35	4.500%	2,192	-	2,192	97,401
2/1/36	4.500%	2,192	14,500	16,692	82,901
8/1/36	4.500%	1,865	-	1,865	82,901
2/1/37	4.500%	1,865	15,200	17,065	67,701
8/1/37	4.500%	1,523	- 	1,523	67,701
2/1/38	4.500%	1,523	15,800	17,323	51,901
8/1/38	4.500%	1,168	-	1,168	51,901
2/1/39	4.500%	1,168	16,500	17,668	35,401
8/1/39	4.500%	797	-	797	35,401
2/1/40	4.500%	797	17,300	18,097	18,101
8/1/40	4.500%	407	-	407	18,101
2/1/41	4.500%	407	18,101	18,508	
		\$ 132,102	\$ 245,901	\$ 378,003	<u>\$ -</u>

Schedule of Principal and Interest Repayments Note Payable – Installment Sale Agreement Assessment District #12, Phase I and Phase II - Refinance (Unaudited)

Date	Interest Rate	Interest Due	Principal Payment	Total Debt Service	Balance Principal Unpaid
6/30/21		\$ -	\$ -	\$ -	\$ 1,474,548
9/21/21	2.90%	21,381	123,619	145,000	1,350,929
3/21/22	2.90%	19,588	125,412	145,000	1,225,517
9/21/22	2.90%	17,770	127,230	145,000	1,098,287
3/21/23	2.90%	15,925	129,075	145,000	969,212
9/21/23	2.90%	14,054	130,946	145,000	838,266
3/21/24	2.90%	12,155	132,845	145,000	705,421
9/21/24	2.90%	10,229	134,771	145,000	570,650
3/21/25	2.90%	8,274	136,726	145,000	433,924
9/21/25	2.90%	6,292	138,708	145,000	295,216
3/21/26	2.90%	4,281	140,719	145,000	154,497
9/21/26	2.90%	2,240	50,760	53,000	103,737
3/21/27	2.90%	1,504	51,496	53,000	52,241
9/21/27	2.90%	759	52,241	53,000	
		\$ 134,452	\$ 1,474,548	\$ 1,609,000	\$ -

Schedule of Principal and Interest Repayments Note Payable – Installment Sale Agreement Mission Creek – 80 Acres (Unaudited)

Date	Interest Rate	Interest Due	· ·		Balance Principal Unpaid	
6/30/21		\$ -	\$ -	\$ -	\$ 227,732	
12/7/21	4.190%	4,779	Ψ 7,412	τ 12,191	220,320	
6/7/22	4.190%	4,624	7,567	12,191	212,753	
12/7/22	4.190%	4,465	7,726	12,191	205,027	
6/7/23	4.190%	4,303	7,888	12,191	197,139	
12/7/23	4.190%	4,138	8,053	12,191	189,086	
6/7/24	4.190%	3,969	8,222	12,191	180,864	
12/7/24	4.190%	3,797	8,394	12,191	172,470	
6/7/25	4.190%	3,621	8,570	12,191	163,900	
12/7/25	4.190%	3,442	8,749	12,191	155,151	
6/7/26	4.190%	3,259	8,932	12,191	146,219	
12/7/26	4.190%	3,071	9,120	12,191	137,099	
6/7/27	4.190%	2,880	9,311	12,191	127,788	
12/7/27	4.190%	2,685	9,506	12,191	118,282	
6/7/28	4.190%	2,486	9,705	12,191	108,577	
12/7/28	4.190%	2,283	9,908	12,191	98,669	
6/7/29	4.190%	2,075	10,116	12,191	88,553	
12/7/29	4.190%	1,863	10,328	12,191	78,225	
6/7/30	4.190%	1,647	10,544	12,191	67,681	
12/7/30	4.190%	1,426	10,765	12,191	56,916	
6/7/31	4.190%	1,201	10,990	12,191	45,926	
12/7/31	4.190%	1,078	11,113	12,191	34,813	
6/7/32	4.190%	710	11,481	12,191	23,332	
12/7/32	4.190%	568	11,623	12,191	11,709	
6/7/33	4.190%	482	11,709	12,191		
		\$ 64,852	\$ 227,732	\$ 292,584	\$ -	

Schedule of Principal and Interest Repayments Note Payable - State Revolving Fund Assessment District #12, Phase IV (Unaudited)


Date	Interest Rate	I	Interest Due		Principal Payment		Total Debt Service		Balance Principal Unpaid
6/30/21		\$	_	\$	_	\$	_	\$	3,388,171
1/31/22	2.200%	,	74,540	·	227,970	,	302,510	•	3,160,201
1/31/23	2.200%		69,525		232,985		302,510		2,927,216
1/31/24	2.200%		64,399		238,111		302,510		2,689,105
1/31/25	2.200%		59,160		243,350		302,510		2,445,755
1/31/26	2.200%		53,807		248,703		302,510		2,197,052
1/31/27	2.200%		48,335		254,175		302,510		1,942,877
1/31/28	2.200%		42,743		259,767		302,510		1,683,110
1/31/29	2.200%		37,029		265,481		302,510		1,417,629
1/31/30	2.200%		31,188		271,322		302,510		1,146,307
1/31/31	2.200%		25,219		277,291		302,510		869,016
1/31/32	2.200%		19,118		283,392		302,510		585,624
1/31/33	2.200%		12,884		289,626		302,510		295,998
1/31/34	2.200%		6,512		295,998		302,510		-
		\$	544,459	\$	3,388,171	\$	3,932,630	\$	-

Schedule of Principal and Interest Repayments Note Payable – Installment Sale Agreement Assessment District #12, Phase V (Unaudited)

Date	Interest Rate	Interest Due	Principal Payment	Total Debt Service	Balance Principal Unpaid	
6/30/21		\$ -	\$ -	\$ -	\$ 891,330	
9/2/21	4.100%	18,272	27,651	45,923	863,679	
3/2/22	4.100%	17,706	28,217	45,923	835,462	
9/2/22	4.100%	17,127	28,796	45,923	806,666	
3/2/23	4.100%	16,537	29,386	45,923	777,280	
9/2/23	4.100%	15,935	29,988	45,923	747,292	
3/2/24	4.100%	15,320	30,603	45,923	716,689	
9/2/24	4.100%	14,692	31,231	45,923	685,458	
3/2/25	4.100%	14,052	31,871	45,923	653,587	
9/2/25	4.100%	13,399	32,524	45,923	621,063	
3/2/26	4.100%	12,732	33,191	45,923	587,872	
9/2/26	4.100%	12,051	33,872	45,923	554,000	
3/2/27	4.100%	11,358	34,565	45,923	519,435	
9/2/27	4.100%	10,648	35,275	45,923	484,160	
3/2/28	4.100%	9,926	35,997	45,923	448,163	
9/2/28	4.100%	9,188	36,735	45,923	411,428	
3/2/29	4.100%	8,434	37,489	45,923	373,939	
9/2/29	4.100%	7,666	38,257	45,923	335,682	
3/2/30	4.100%	6,882	39,041	45,923	296,641	
9/2/30	4.100%	6,081	39,842	45,923	256,799	
3/2/31	4.100%	5,265	40,658	45,923	216,141	
9/2/31	4.100%	4,431	41,492	45,923	174,649	
3/2/32	4.100%	3,581	42,342	45,923	132,307	
9/2/32	4.100%	2,712	43,211	45,923	89,096	
3/2/33	4.100%	1,827	44,096	45,923	45,000	
9/2/33	4.100%	923	45,000	45,923		
		\$ 256,745	\$ 891,330	\$ 1,148,075	\$ -	

Schedule of Principal and Interest Repayments Note Payable – Installment Sale Agreement Assessment District #12, Phase VI (Unaudited)

Date	Interest Rate	Interest Due	Principal Payment	Total Debt Service	Balance Principal Unpaid
6/30/21		\$ -	\$ -	\$ -	\$ 2,027,615
9/2/21	3.950%	40,046	57,567	97,613	1,970,048
3/2/22	3.950%	38,909	58,704	97,613	1,911,344
9/2/22	3.950%	37,749	59,864	97,613	1,851,480
3/2/23	3.950%	36,567	61,046	97,613	1,790,434
9/2/23	3.950%	35,361	62,252	97,613	1,728,182
3/2/24	3.950%	34,132	63,481	97,613	1,664,701
9/2/24	3.950%	32,878	64,735	97,613	1,599,966
3/2/25	3.950%	31,600	66,013	97,613	1,533,953
9/2/25	3.950%	30,296	67,317	97,613	1,466,636
3/2/26	3.950%	28,966	68,647	97,613	1,397,989
9/2/26	3.950%	27,610	70,003	97,613	1,327,986
3/2/27	3.950%	26,228	71,385	97,613	1,256,601
9/2/27	3.950%	24,818	72,795	97,613	1,183,806
3/2/28	3.950%	23,380	74,233	97,613	1,109,573
9/2/28	3.950%	21,914	75,699	97,613	1,033,874
3/2/29	3.950%	20,419	77,194	97,613	956,680
9/2/29	3.950%	18,894	956,680	975,574	
		\$ 509,767	\$ 2,027,615	\$ 2,537,382	\$ -





March 21, 2022

Rogers, Anderson, Malody & Scott, LLP 735 E. Carnegie Drive, Suite 100 San Bernardino, California 92408

This representation letter is provided in connection with your audit of the basic financial statements of Mission Springs Water District (the District) as of June 30, 2021 and for the year then ended, and the related notes to the financial statements, for the purpose of expressing opinions on whether the basic financial statements present fairly, in all material respects, the financial position, results of operations, and cash flows, where applicable, of the various opinion units of the District in accordance with accounting principles generally accepted for governments in the United States of America (U.S. GAAP).

Certain representations in this letter are described as being limited to matters that are material. Items are considered material, regardless of size, if they involve an omission or misstatement of accounting information such that, in the light of surrounding circumstances, there is a substantial likelihood that, individually or in the aggregate, they would influence the judgment made by a reasonable user based on the financial statements.

We confirm that, to the best of our knowledge and belief, having made such inquiries as we considered necessary for the purpose of appropriately informing ourselves as of March 21, 2022:

Financial Statements

- 1. We have fulfilled our responsibilities, as set out in the terms of the audit engagement letter dated April 30, 2021, for the preparation and fair presentation of the financial statements of the various opinion units referred to above in accordance with U.S. GAAP.
- 2. We acknowledge our responsibility for the design, implementation, and maintenance of internal control relevant to the preparation and fair presentation of financial statements that are free from material misstatement, whether due to fraud or error.
- 3. We acknowledge our responsibility for the design, implementation, and maintenance of internal control to prevent and detect fraud.
- 4. We acknowledge our responsibility for compliance with the laws, regulations, and provisions of contracts and grant agreements.
- 5. We have reviewed, approved, and taken responsibility for the financial statements and related notes.
- 6. We have a process to track the status of audit findings and recommendations.
- 7. We have identified and communicated to you all previous audits, attestation engagements, and other studies related to the audit objectives and whether related recommendations have been implemented.
- 8. Significant assumptions used by us in making accounting estimates, including those measured at fair value, are reasonable.

- 9. All related party relationships and transactions have been appropriately accounted for and disclosed in accordance with the requirements of U.S. GAAP.
- 10. All events subsequent to the date of the financial statements and for which U.S. GAAP requires adjustment or disclosure have been adjusted or disclosed.
- 11. The effects of all known actual or possible litigation and claims have been accounted for and disclosed in accordance with U.S. GAAP.
- 12. All component units, as well as joint ventures with an equity interest, are included and other joint ventures and related organizations are properly disclosed.
- 13. All funds and activities are properly classified.
- 14. All funds that meet the quantitative criteria in GASB Statement No. 34, Basic Financial Statements—and Management's Discussion and Analysis—for State and Local Governments, GASB Statement No. 37, Basic Financial Statements—and Management's Discussion and Analysis—for State and Local Governments: Omnibus as amended, and GASB Statement No. 65, Items Previously Reported as Assets and Liabilities, for presentation as major are identified and presented as such and all other funds that are presented as major are considered important to financial statement users.
- 15. All components of net position, nonspendable fund balance, and restricted, committed, assigned, and unassigned fund balance are properly classified and, if applicable, approved.
- 16. Our policy regarding whether to first apply restricted or unrestricted resources when an expense is incurred for purposes for which both restricted and unrestricted net position/fund balance are available is appropriately disclosed and net position/fund balance is properly recognized under the policy.
- 17. All revenues within the statement of activities have been properly classified as program revenues, general revenues, contributions to term or permanent endowments, or contributions to permanent fund principal.
- 18. All expenses have been properly classified in or allocated to functions and programs in the statement of activities, and allocations, if any, have been made on a reasonable basis.
- 19. All interfund and intra-entity transactions and balances have been properly classified and reported.
- 20. Special items and extraordinary items have been properly classified and reported.
- 21. Deposit and investment risks have been properly and fully disclosed.
- 22. Capital assets, including infrastructure assets, are properly capitalized, reported, and if applicable, depreciated.
- 23. All required supplementary information is measured and presented within the prescribed guidelines.
- 24. With regard to investments and other instruments reported at fair value:
 - a. The underlying assumptions are reasonable and they appropriately reflect management's intent and ability to carry out its stated courses of action.
 - b. The measurement methods and related assumptions used in determining fair value are appropriate in the circumstances and have been consistently applied.

- c. The disclosures related to fair values are complete, adequate, and in accordance with U.S. GAAP.
- d. There are no subsequent events that require adjustments to the fair value measurements and disclosures included in the financial statements.
- 25. With respect to the nonattest service provided, we have performed the following:
 - e. Made all management decisions and performed all management functions;
 - f. Assigned a competent individual to oversee the services;
 - g. Evaluated the adequacy of the services performed;
 - h. Evaluated and accepted responsibility for the result of the service performed; and
 - i. Established and maintained internal controls, including monitoring ongoing activities.

Information Provided

- 26. We have provided you with:
 - a. Access to all information, of which we are aware that is relevant to the preparation and fair presentation of the financial statements of the various opinion units referred to above, such as records, documentation, meeting minutes, and other matters;
 - b. Additional information that you have requested from us for the purpose of the audit;
 - c. Unrestricted access to persons within the District from whom you determined it necessary to obtain audit evidence.
- 27. The financial statements and any other information included in the annual report are consistent with one another, and the other information does not contain any material misstatements.
- 28. All transactions have been recorded in the accounting records and are reflected in the financial statements.
- 29. We have disclosed to you the results of our assessment of the risk that the financial statements may be materially misstated as a result of fraud.
- 30. We have provided to you our analysis of the District's ability to continue as a going concern, including significant conditions and events present, and if necessary, our analysis of management's plans, and our ability to achieve those plans.
- 31. We have no knowledge of any fraud or suspected fraud that affects the District and involves:
 - a. Management:
 - b. Employees who have significant roles in internal control; or
 - c. Others where the fraud could have a material effect on the financial statements.
- 32. We have no knowledge of any allegations of fraud, or suspected fraud, affecting the District's financial statements communicated by employees, former employees, vendors, regulators, or others.
- 33. We have disclosed to you all known actual or possible litigation, claims, and assessments whose effects should be considered when preparing the financial statements.
- 34. We have disclosed to you the identity of all the District's related parties and the nature of all the related party relationships and transactions of which we are aware.
- 35. We have disclosed to you all communications from regulatory agencies concerning noncompliance with or deficiencies in accounting, internal control, or financial reporting practices.

- 36. The District has no plans or intentions that may materially affect the carrying value or classification of assets and liabilities.
- 37. We have disclosed to you all guarantees, whether written or oral, under which the District is contingently liable.
- 38. We have disclosed to you all nonexchange financial guarantees, under which we are obligated and have declared liabilities and disclosed properly in accordance with GASB Statement No. 70, Accounting and Financial Reporting for Nonexchange Financial Guarantees, for those guarantees where it is more likely than not that the entity will make a payment on any guarantee.
- 39. For nonexchange financial guarantees where we have declared liabilities, the amount of the liability recognized is the discounted present value of the best estimate of the future outflows expected to be incurred as a result of the guarantee. Where there was no best estimate but a range of estimated future outflows has been established, we have recognized the minimum amount within the range.
- 40. We have disclosed to you all significant estimates and material concentrations known to management that are required to be disclosed in accordance with GASB Statement No. 62 (GASB-62), Codification of Accounting and Financial Reporting Guidance Contained in Pre-November 30, 1989 FASB and AICPA Pronouncements. Significant estimates are estimates at the balance sheet date that could change materially within the next year. Concentrations refer to volumes of business, revenues, available sources of supply, or markets or geographic areas for which events could occur that would significantly disrupt normal finances within the next year.
- 41. We have identified and disclosed to you the laws, regulations, and provisions of contracts and grant agreements that could have a direct and material effect on financial statement amounts, including legal and contractual provisions for reporting specific activities in separate funds.

42. There are no:

- a. Violations or possible violations of laws or regulations, or provisions of contracts or grant agreements whose effects should be considered for disclosure in the financial statements or as a basis for recording a loss contingency, including applicable budget laws and regulations.
- b. Unasserted claims or assessments that our lawyer has advised are probable of assertion and must be disclosed in accordance with GASB-62.
- c. Other liabilities or gain or loss contingencies that are required to be accrued or disclosed by GASB-62
- d. Continuing disclosure consent decree agreements or filings with the Securities and Exchange Commission and we have filed updates on a timely basis in accordance with the agreements (Rule 240, 15c2-12).
- 43. The District has satisfactory title to all owned assets, and there are no liens or encumbrances on such assets nor has any asset or future revenue been pledged as collateral, except as disclosed to you.
- 44. We have complied with all aspects of grant agreements and other contractual agreements that would have a material effect on the financial statements in the event of noncompliance.

Use of a Specialist

We agree with the findings of specialists in evaluating the net pension liability and have adequately considered the qualifications of the specialist in determining the amounts and disclosures used in the financial statements and underlying accounting records. We did not give or cause any instructions to be given to specialists with respect to the values or amounts derived in an attempt to bias their work, and we are not otherwise aware of any matters that have had an impact on the independence or objectivity of the specialists.

Pension

An actuary has been used to measure pension liabilities and costs. We believe that the actuarial assumptions and methods used to measure the pension liability and costs for financial accounting purposes are appropriate in the circumstances.

There have been no changes or updates to legal information disclosed to you by our attorneys since the date of such legal responses and now.

Signature

Name and Title

735 E. Carnegie Dr. Suite 100 San Bernardino, CA 92408 909 889 0871 T 909 889 5361 F ramscpa.net

PARTNERS

Terry P. Shea, CPA
Scott W. Manno, CPA, CGMA
Leena Shanbhag, CPA, MST, CGMA
Bradferd A. Welebir, CPA, MBA, CGMA
Jenny W. Liu, CPA, MST
Brenda L. Odle, CPA, MST (Partner Emeritus)

MANAGERS / STAFF

Gardenya Duran, CPA, CGMA
Brianna Schultz, CPA, CGMA
Seong-Hyea Lee, CPA, MBA
Evelyn Morentin-Barcena, CPA
Veronica Hernandez, CPA
Laura Arvizu, CPA
Xinlu Zoe Zhang, CPA, MSA
John Maldonado, CPA, MSA
Thao Le, CPA, MBA
Julia Rodriguez Fuentes, CPA, MSA

MEMBERS

American Institute of Certified Public Accountants

PCPS The AICPA Alliance for CPA Firms

Governmental Audit
Ouality Center

Employee Benefit Plan Audit Quality Center

California Society of Certified Public Accountants



REPORT ON INTERNAL CONTROL OVER FINANCIAL REPORTING AND ON COMPLIANCE AND OTHER MATTERS BASED ON AN AUDIT OF FINANCIAL STATEMENTS PERFORMED IN ACCORDANCE WITH GOVERNMENT AUDITING STANDARDS

Independent Auditor's Report

To the Board of Directors Mission Springs Water District Desert Hot Springs, California

We have audited, in accordance with auditing standards generally accepted in the United States of America and the standards applicable to financial audits contained in *Government Auditing Standards* issued by the Comptroller General of the United States, the financial statements of Mission Springs Water District (the District) as of and for the year ended June 30, 2021, and the related notes to the financial statements, which collectively comprise the District's basic financial statements, and have issued our report thereon dated March 21, 2022.

Internal Control over Financial Reporting

In planning and performing our audit of the financial statements, we considered the District's internal control over financial reporting (internal control) to determine the audit procedures that are appropriate in the circumstances for the purpose of expressing our opinions on the financial statements, but not for the purpose of expressing an opinion on the effectiveness of the District's internal control. Accordingly, we do not express an opinion on the effectiveness of the District's internal control.

A deficiency in internal control exists when the design or operation of a control does not allow management or employees in the normal course of performing their assigned functions, to prevent, or detect and correct misstatements on a timely basis. A material weakness is a deficiency, or a combination of deficiencies, in internal control, such that there is a reasonable possibility that a material misstatement of the entity's financial statements will not be prevented, or detected and corrected on a timely basis. A significant deficiency is a deficiency, or a combination of deficiencies, in internal control that is less severe than a material weakness, yet important enough to merit attention by those charged with governance.

Our consideration of internal control was for the limited purpose described in the first paragraph of this section and was not designed to identify all deficiencies in internal control that might be material weaknesses or significant deficiencies. Given these limitations, during our audit we did not identify any deficiencies in internal control that we consider to be material weaknesses. However, material weaknesses may exist that have not been identified.

Compliance and Other Matters

As part of obtaining reasonable assurance about whether the District's financial statements are free from material misstatement, we performed tests of its compliance with certain provisions of laws, regulations, contracts, and grant agreements, noncompliance with which could have a direct and material effect on the determination of financial statement amounts. However, providing an opinion on compliance with those provisions was not an objective of our audit and, accordingly, we do not express such an opinion. The results of our tests disclosed no instances of noncompliance or other matters that are required to be reported under *Government Auditing Standards*.

Purpose of this Report

The purpose of this report is solely to describe the scope of our testing of internal control and compliance and the results of that testing, and not to provide an opinion on the effectiveness of the entity's internal control or on compliance. This report is an integral part of an audit performed in accordance with *Government Auditing Standards* in considering the District's internal control and compliance. Accordingly, this communication is not suitable for any other purpose.

Rogers, Anderson, Malody e Scott, LLP.

San Bernardino, California March 21, 2022